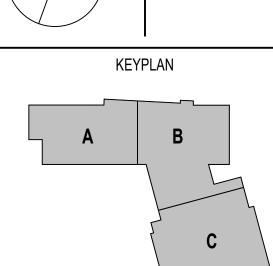




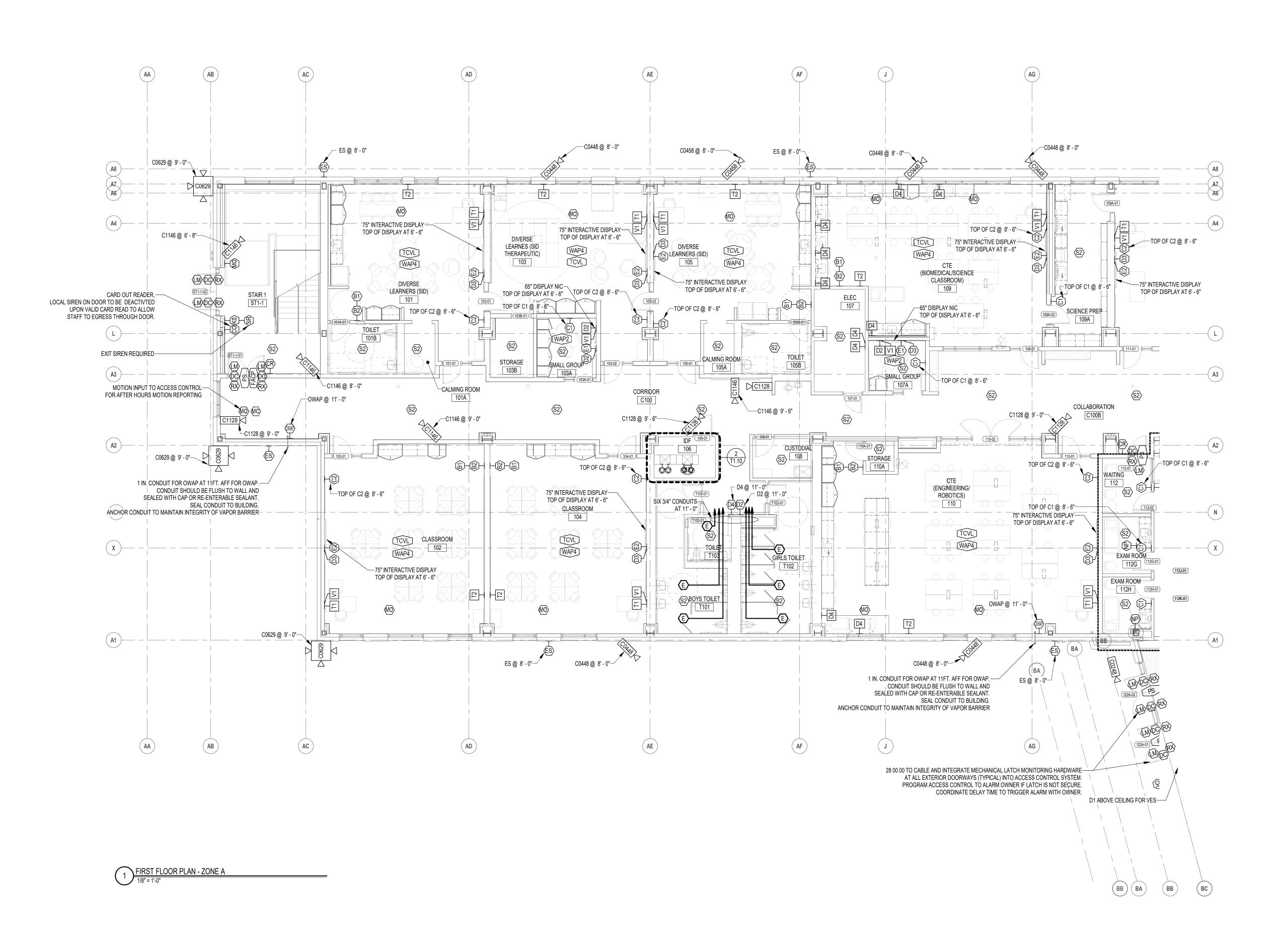
100% CONSTRUCTION DOCUMENTS
KEY PLAN NORTH ARROW



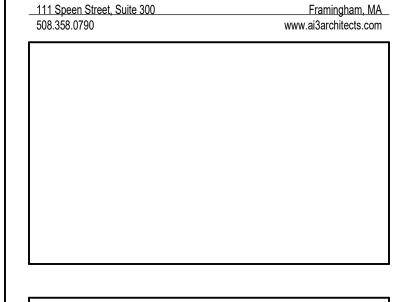
DRAWING NAME:

OVERALL FIRST FLOOR PLAN

DRAWN BY	/ :	MAM
REVIEWED) BY:	JCJ
SCALE:	AS INDICATED	DRAWING NUMBER:
JOB NO.: DATE:	2202.02 October 13, 2023	T1.10





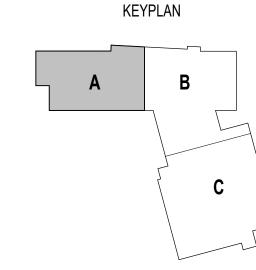




100% CONSTRUCTION DOCUMENTS

KEY PLAN NORTH ARROW

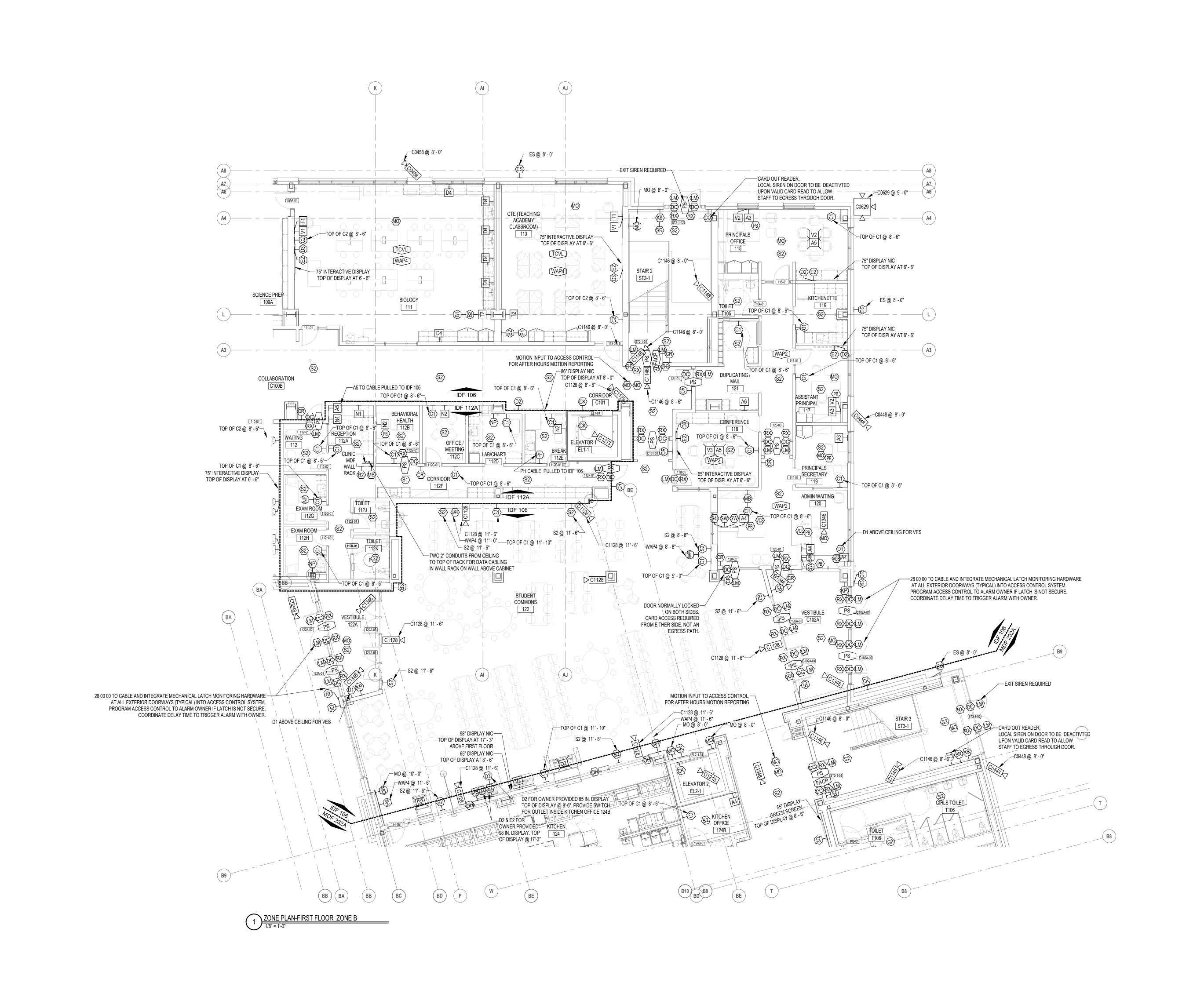
KEYPLA



DRAWING NAME:

FIRST FLOOR PLAN ZONE A

DRAWN BY:		MAM
REVIEWE	D BY:	JCJ
SCALE:	AS INDICATED	DRAWING NUMBER:
JOB NO.: DATE:	2202.02 October 13, 2023	T1.11



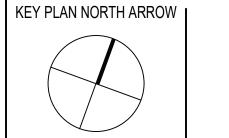


111 Speen Street, Suite 300 Framingham, MA
508.358.0790 www.ai3architects.com

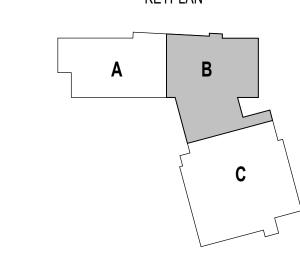


KEYNOTE LEGEND:

100% CONSTRUCTION DOCUMENTS
KEY PLAN NORTH ARROW



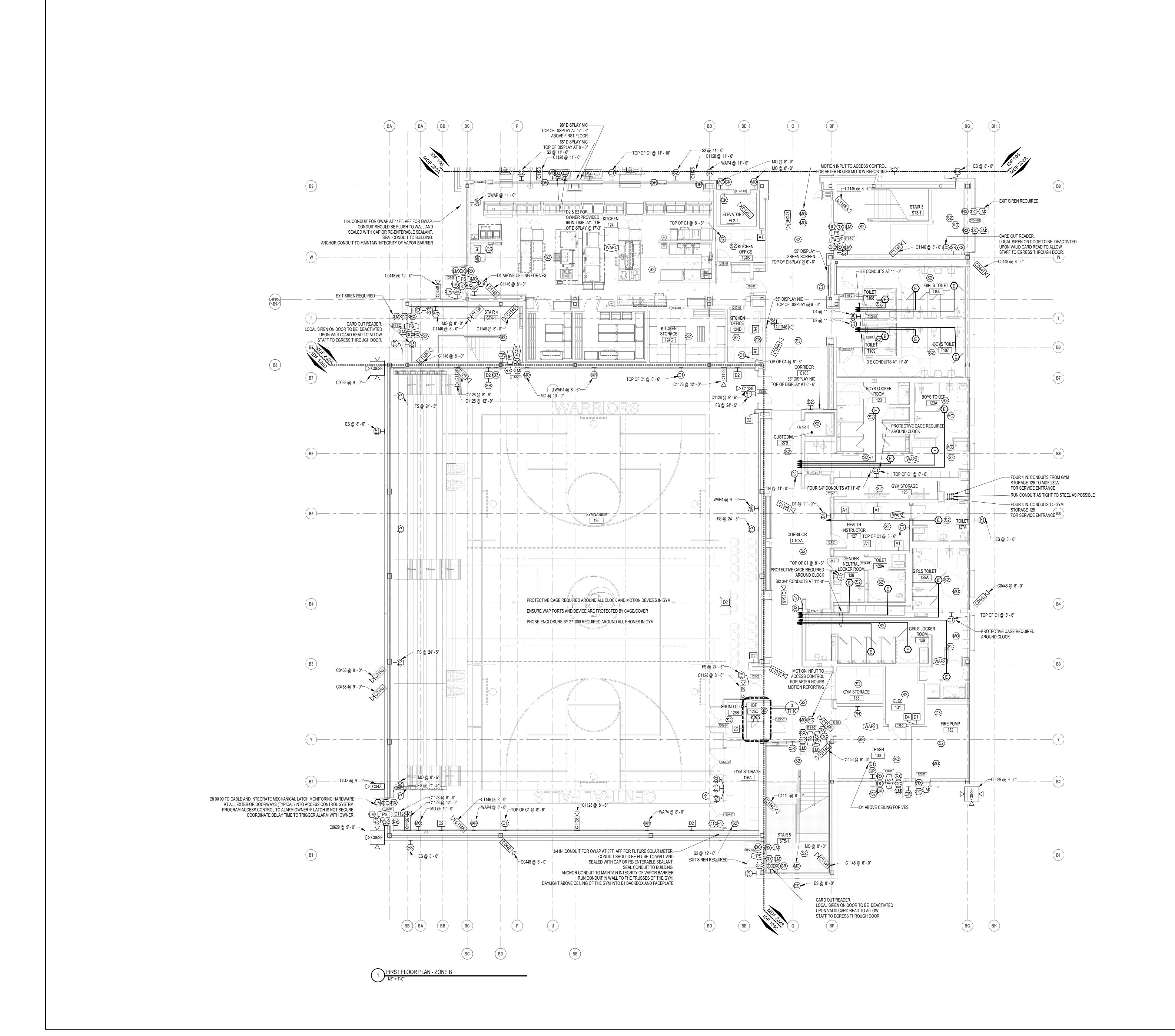
KEYPLAN




DRAWING NAME:

FIRST FLOOR PLAN ZONE B

	DRAWN BY:		MAM
	REVIEWED) BY:	JCJ
	SCALE:	AS INDICATED	DRAWING NUMBER:
	JOB NO.:	2202.02	T1 12
	DATE:	October 13, 2023	1 1.12

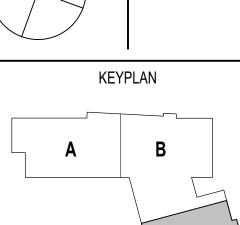


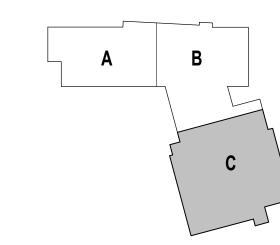






100% CONSTRUCTION DOCUMENTS KEY PLAN NORTH ARROW |

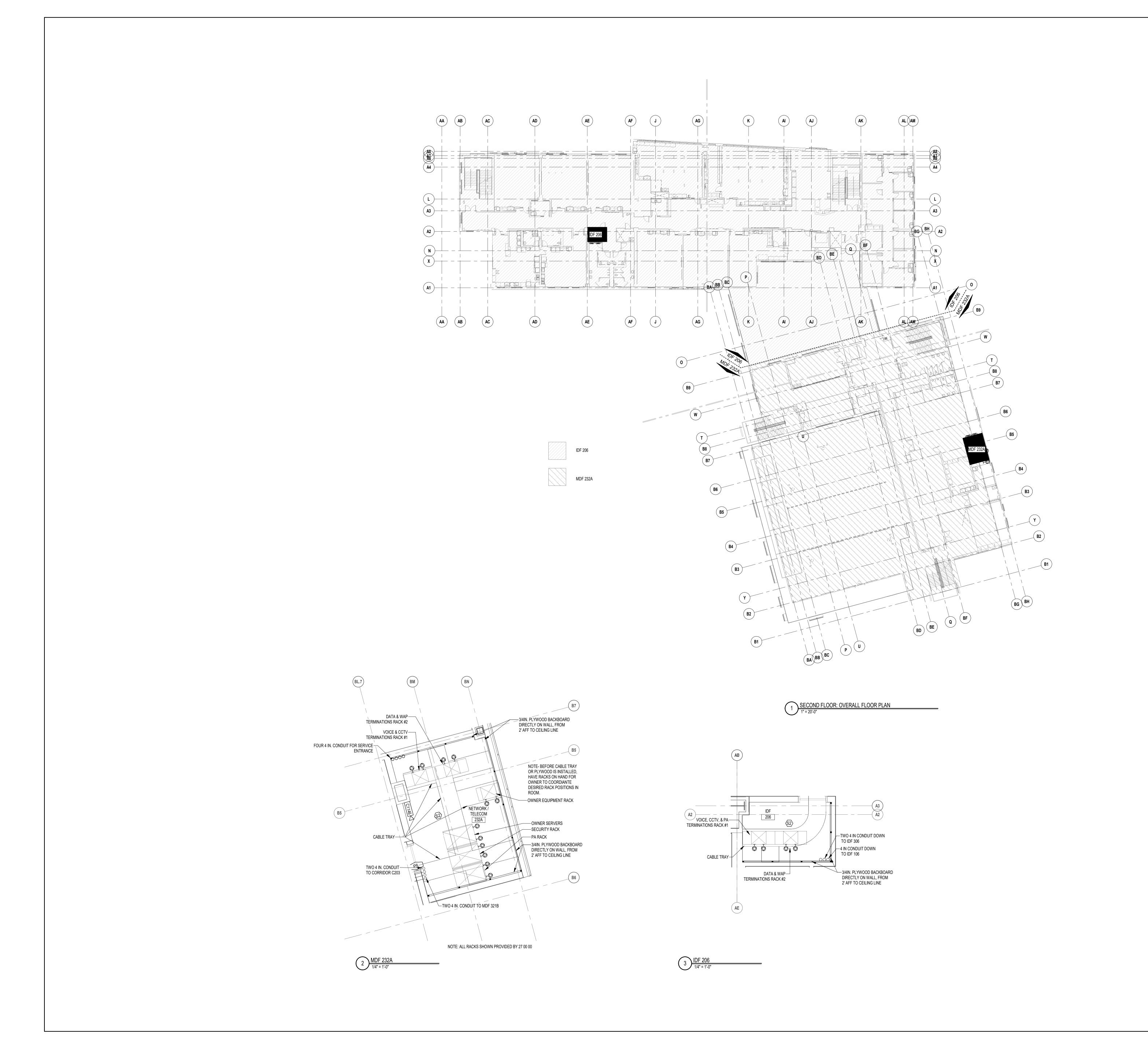




DRAWING NAME:

FIRST FLOOR PLAN ZONE C

DRAWN BY	/ :	MAM
REVIEWED) BY:	JCJ
SCALE:	AS INDICATED	DRAWING NUMBER:
JOB NO.: DATE:	2202.02 October 13, 2023	T1.13



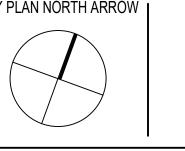


111 Speen Street, Suite 300 Framingham, MA 508.358.0790 www.ai3architects.com

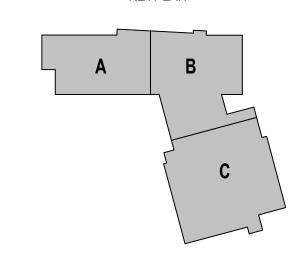


KEYNOTE LEGEND:

100% CONSTRUCTION DOCUMENTS
KEY PLAN NORTH ARROW



KEYPLAN



DRAWING NAME:

OVERALL SECOND FLOOR PLAN

DRAWN BY:

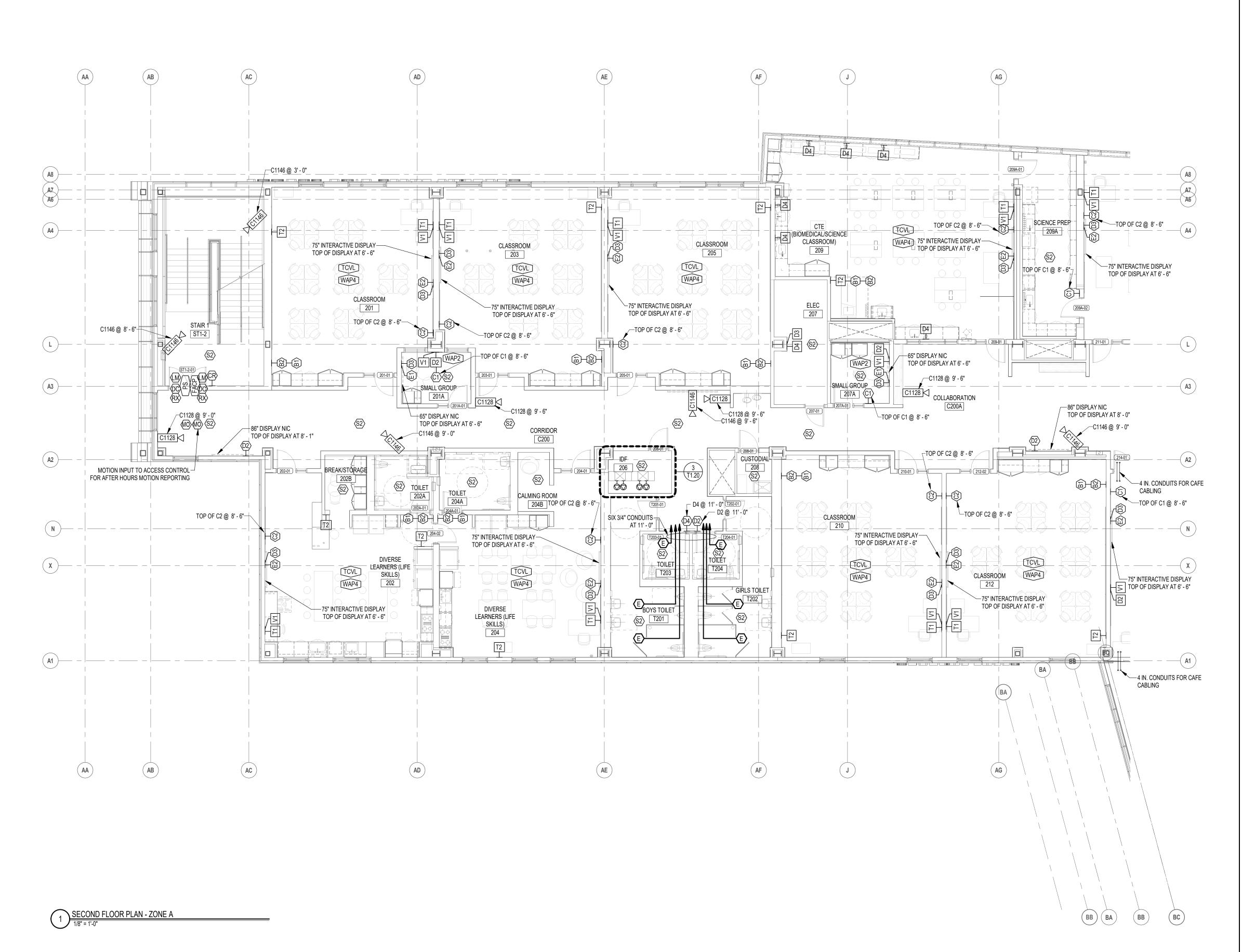
REVIEWED BY:

SCALE: AS INDICATED DRAWING NUMBER:

JOB NO.: 2202.02
DATE: October 13, 2023

DRAWING NUMBER:

T1.20





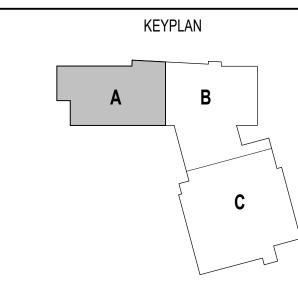
111 Speen Street, Suite 300 Framingham, MA
508.358.0790 www.ai3architects.com



KEYNOTE LEGEND:

100% CONSTRUCTION DOCUMENTS

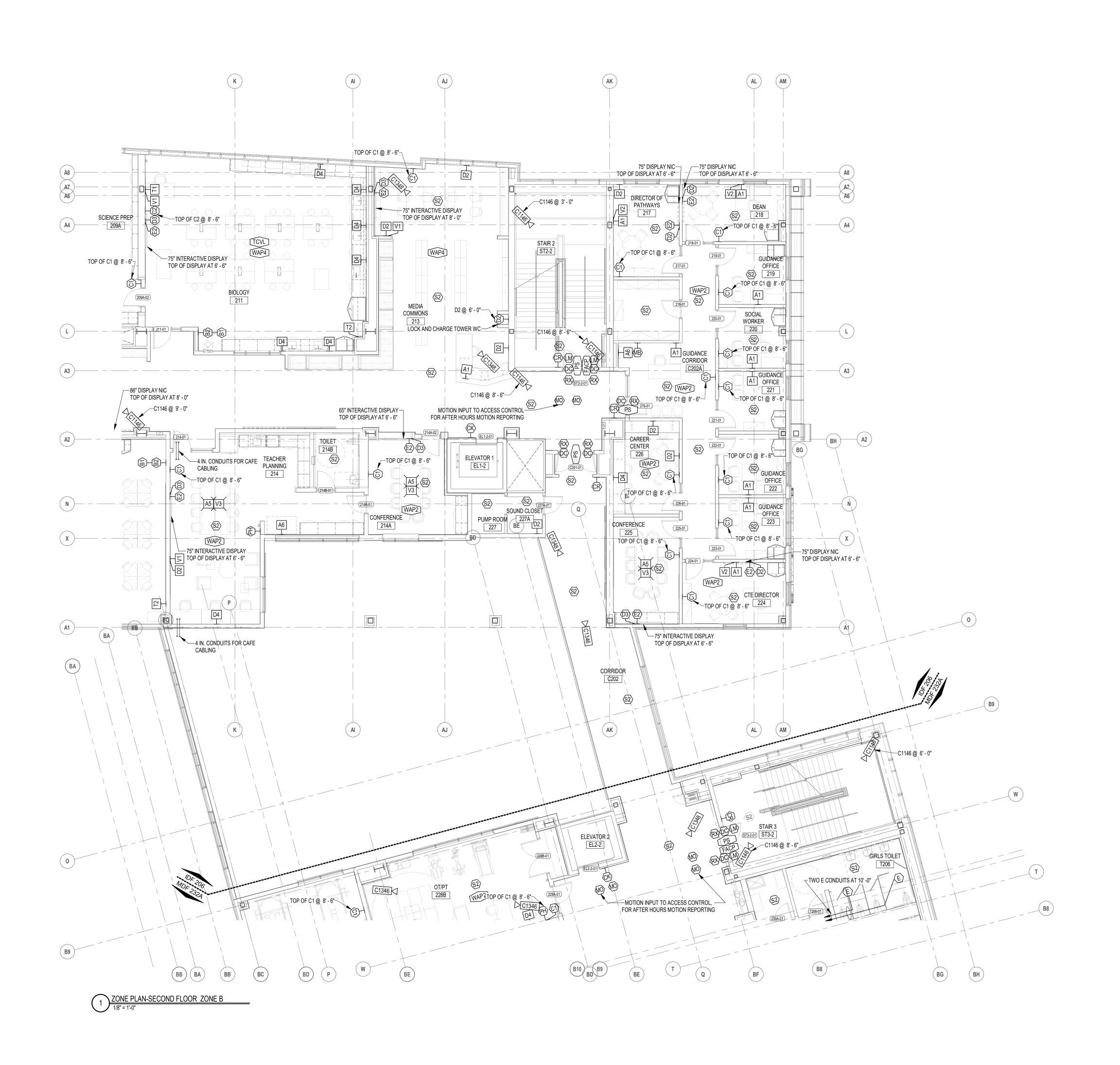
KEY PLAN NORTH ARROW




DRAWING NAME:

SECOND FLOOR PLAN ZONE A

DRAWN BY	' :	MAM
REVIEWED	BY:	JCJ
SCALE:	AS INDICATED	DRAWING NUMBER:
JOB NO.:	2202.02	T1 21
DATE:	October 13, 2023	1 1.4 1

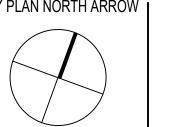




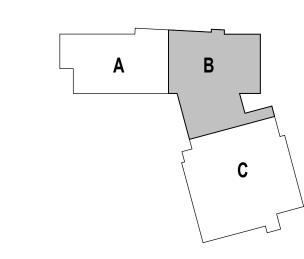




100% CONSTRUCTION DOCUMENTS
KEY PLAN NORTH ARROW



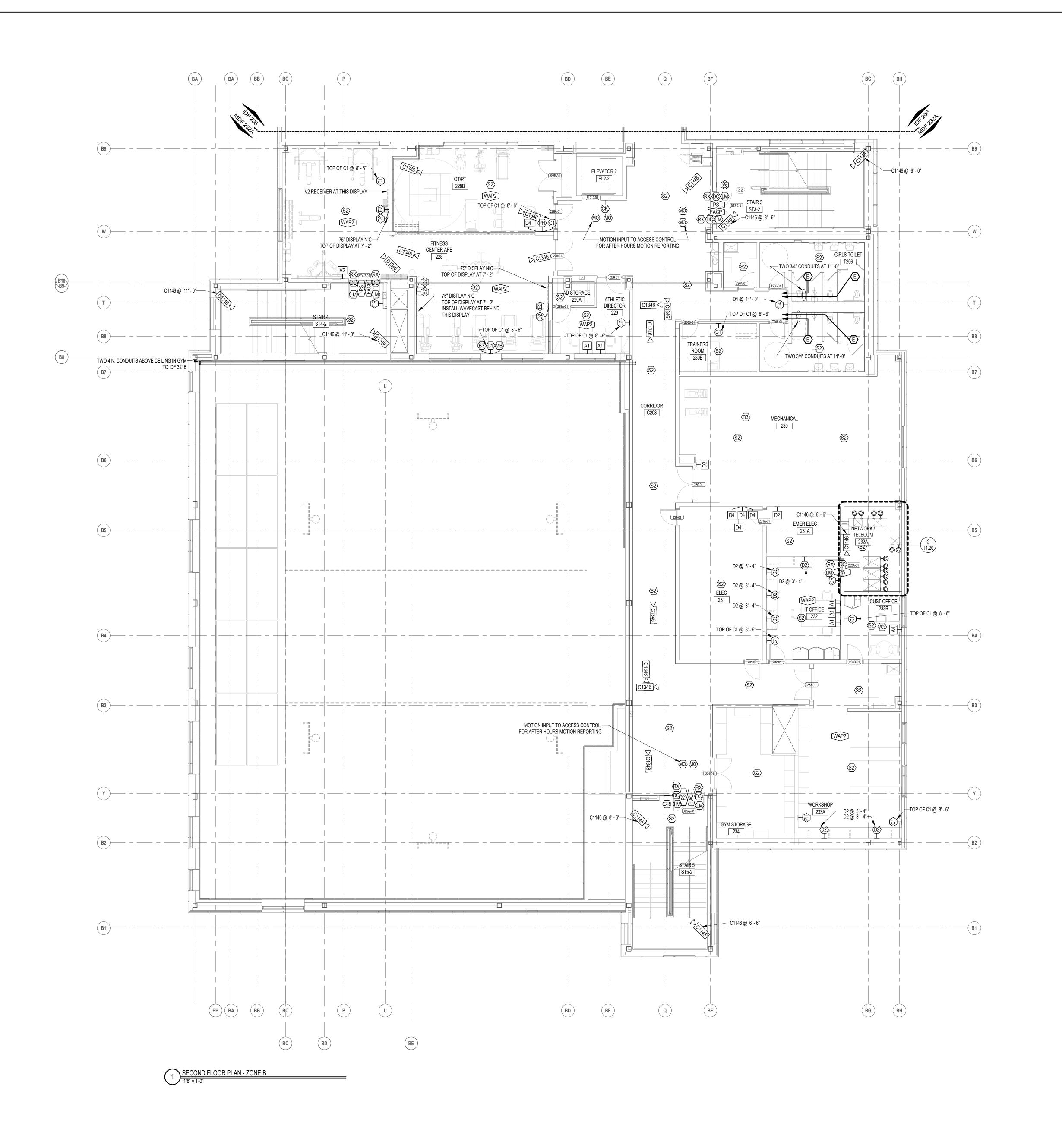
KEYPLAN



DRAWING NAME:

SECOND FLOOR PLAN ZONE B

DRAWN BY:		DRAWN B	/ :	MAM
		REVIEWED) BY:	JCJ
		SCALE:	AS INDICATED	DRAWING NUMBER:
		JOB NO.:	2202.02	T1 22
		DATE:	October 13, 2023	11.22







KEYNOTE LEGEND:

100% CONSTRUCTION DOCUMENTS

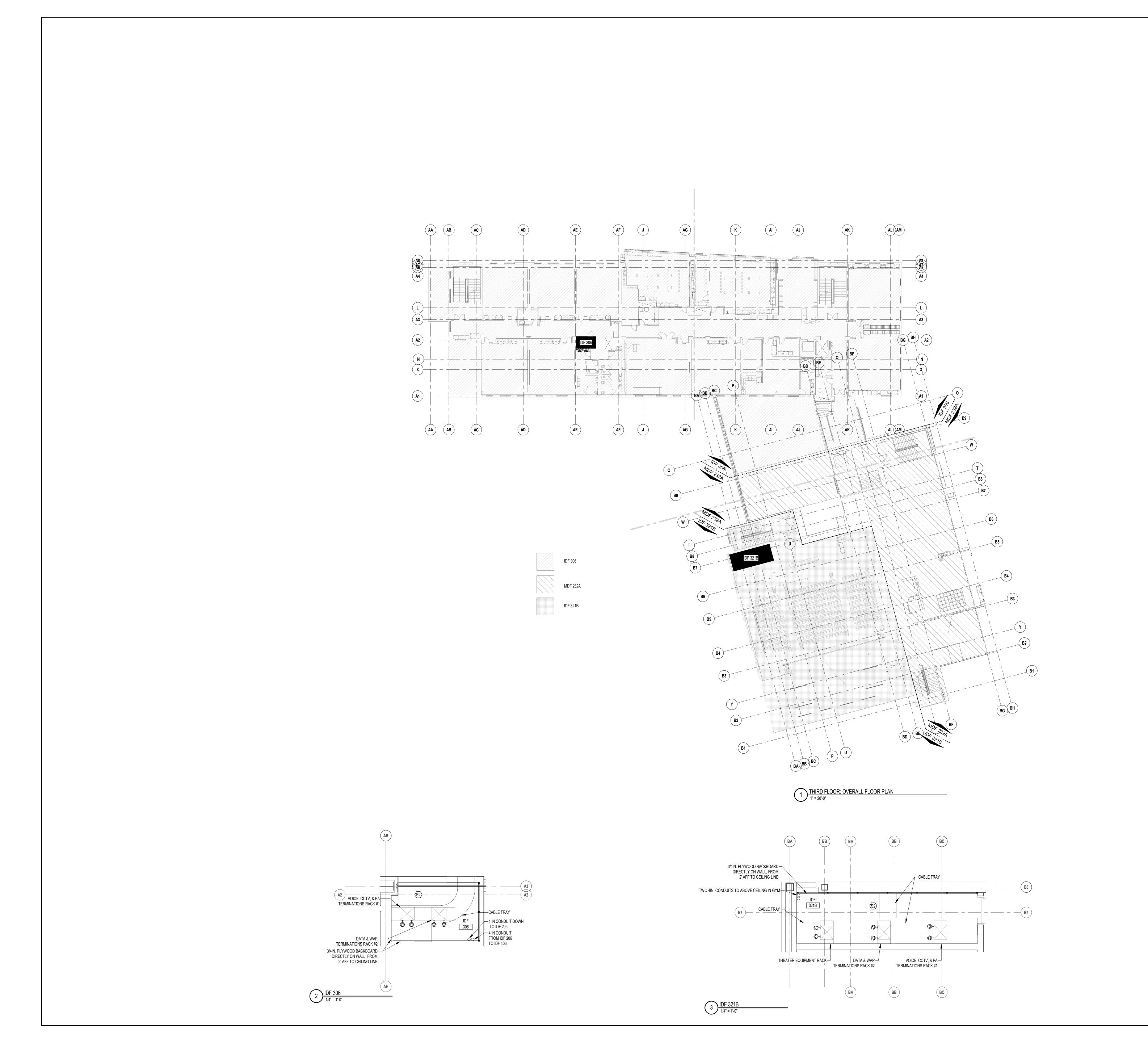
KEY PLAN NORTH ARROW

A B C

DRAWING NAME:

SECOND FLOOR PLAN ZONE C

	DRAWN BY:		MAM
	REVIEWED	D BY:	JCJ
	SCALE:	AS INDICATED	DRAWING NUMBER:
	JOB NO.:	2202.02	T1 23
	DATE:	October 13, 2023	11.20



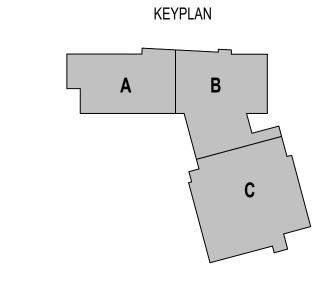


111 Speen Street, Suite 300 508.358.0790 Framingham, MA www.ai3architects.com



KEYNOTE LEGEND:

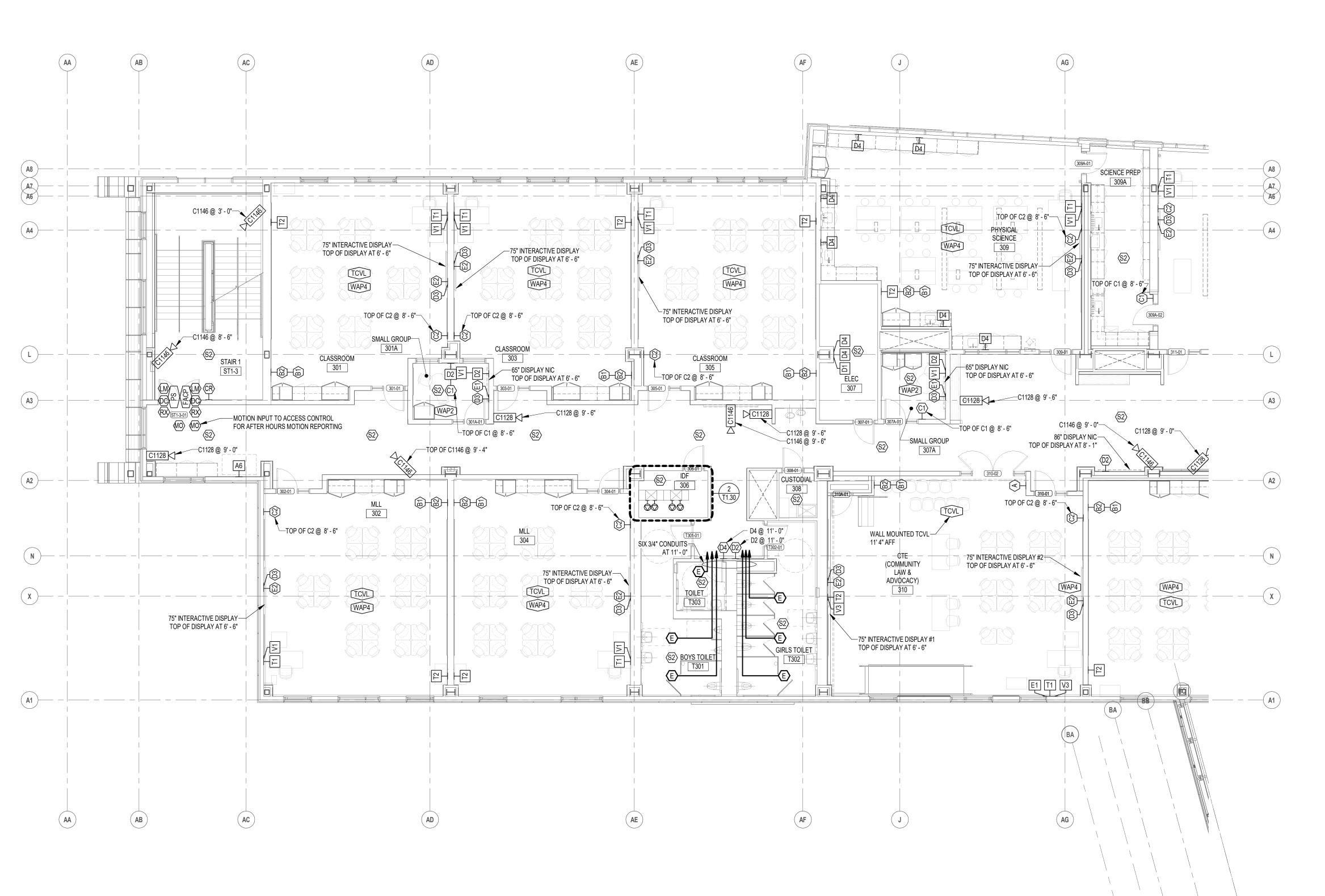
100% CONSTRUCTION DOCUMENTS KEY PLAN NORTH ARROW



DRAWING NAME:

OVERALL THIRD FLOOR PLAN

	DRAWN BY	/ :	MAM
	REVIEWED) BY:	JCJ
	SCALE:	AS INDICATED	DRAWING NUMBER:
	JOB NO.:	2202.02	T1 30
	DATE:	October 13, 2023	11.00



ARCHITECTS

111 Speen Street, Suite 300 Framingham, MA
508.358.0790 www.ai3architects.com

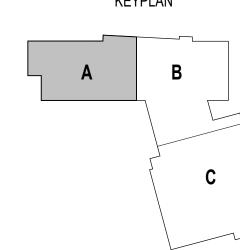


KEYNOTE LEGEND:

100% CONSTRUCTION DOCUMENTS

KEY PLAN NORTH ARROW

KEYPLAN



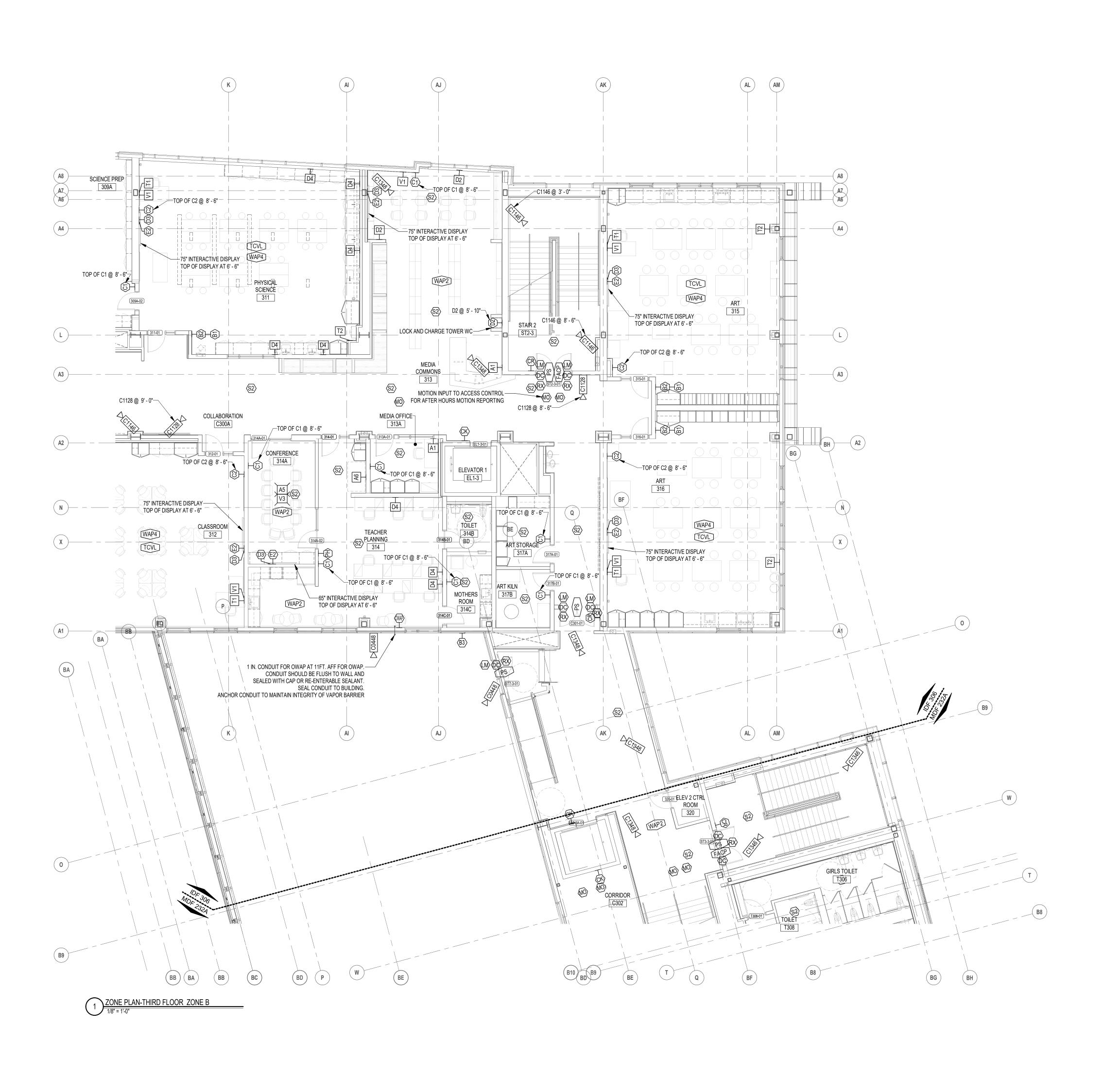
DRAWING NAME:

THIRD FLOOR PLAN - ZONE A

1/8" = 1'-0"

THIRD FLOOR PLAN ZONE A

DRAWN B	/ :	MAM
REVIEWE	D BY:	JCJ
SCALE:	AS INDICATED	DRAWING NUMBER:
JOB NO.: DATE:	2202.02 October 13, 2023	T1.31



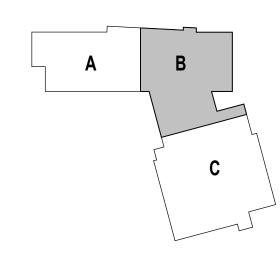




KEYNOTE LEGEND:

100% CONSTRUCTION DOCUMENTS
KEY PLAN NORTH ARROW

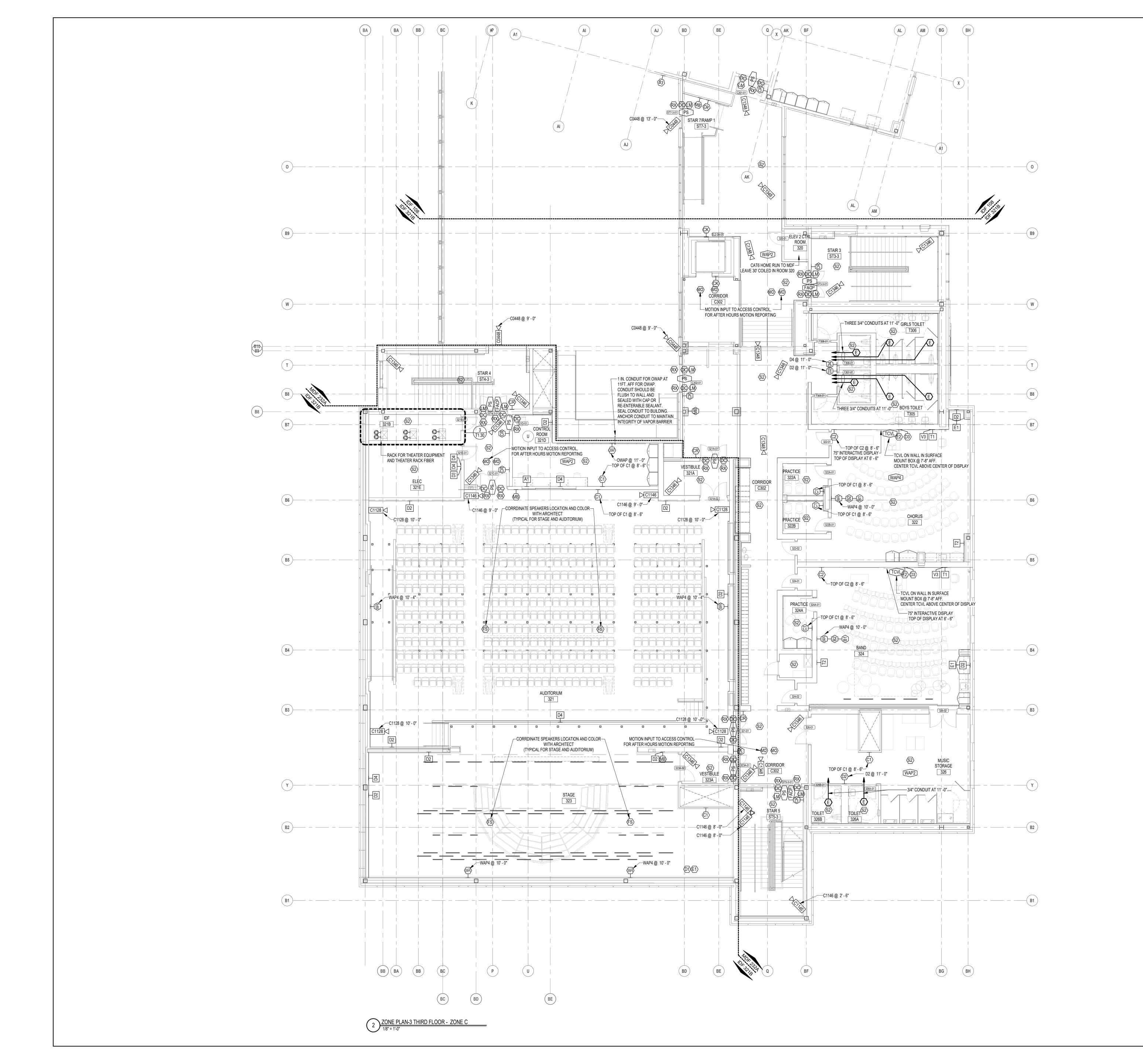
KEYPLAN



DRAWING NAME:

THIRD FLOOR PLAN ZONE B

DRAWN B	/ :	MAM
REVIEWED) BY:	JCJ
SCALE:	AS INDICATED	DRAWING NUMBER:
JOB NO.:	2202.02	T1 32
DATE:	October 13, 2023	11.02



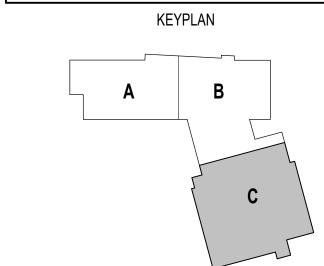




KEYNOTE LEGEND:

100% CONSTRUCTION DOCUMENTS

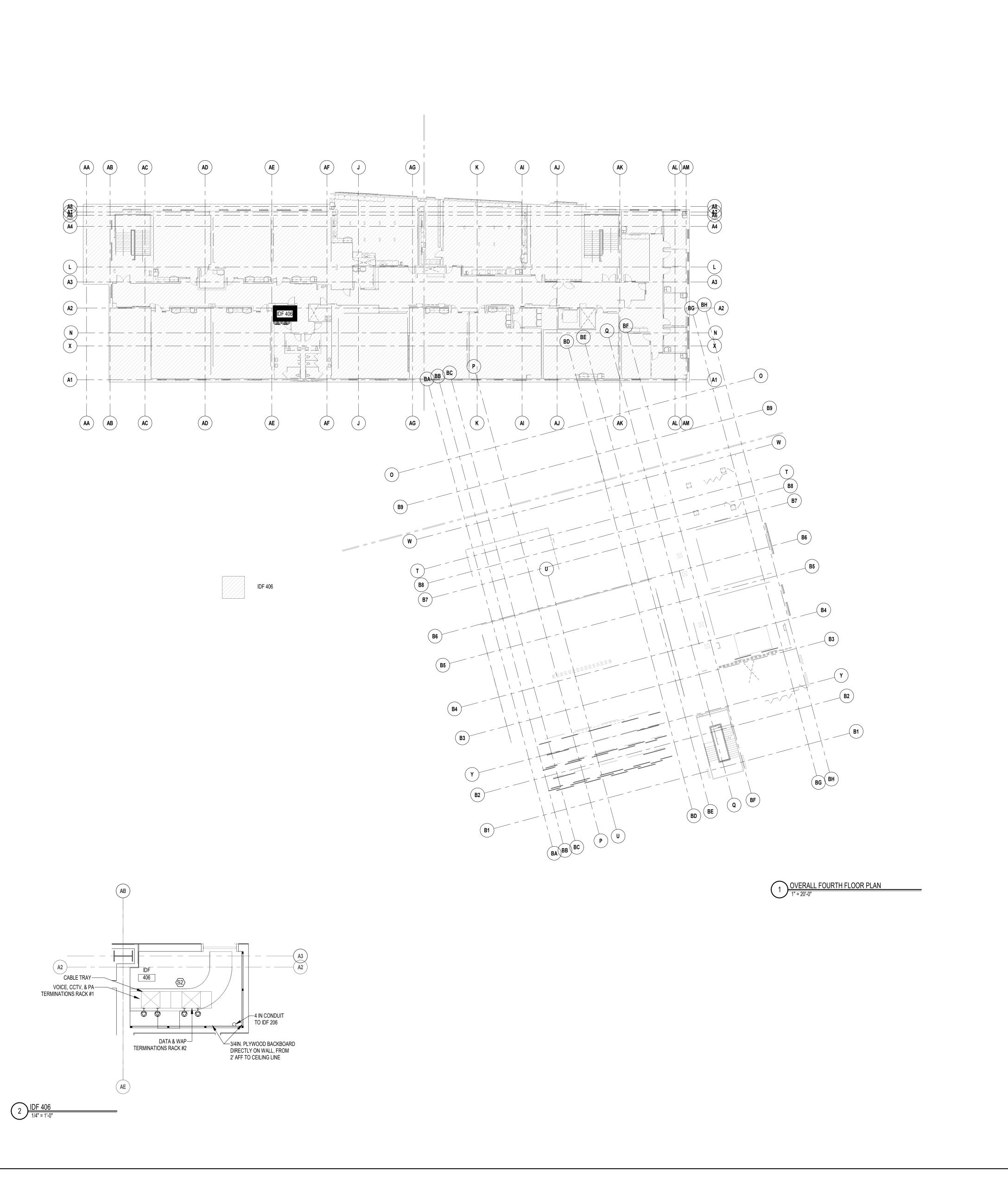
KEY PLAN NORTH ARROW



DRAWING NAME:

THIRD FLOOR PLAN ZONE C

	DRAWN BY	/ :	MAM
	REVIEWED) BY:	JCJ
	SCALE:	AS INDICATED	DRAWING NUMBER:
	JOB NO.: DATE:	2202.02 October 13, 2023	T1.33
		•	





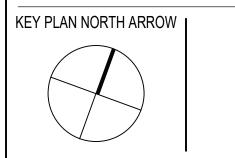
111 Speen Street, Suite 300 Framingham, MA
508.358.0790 www.ai3architects.com



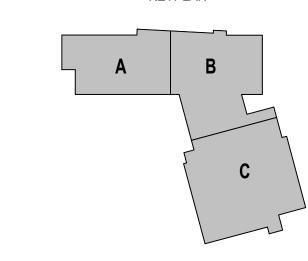
KEYNOTE LEGEND:

100% CONSTRUCTION DOCUMENTS

KEY PLAN NORTH ARROW



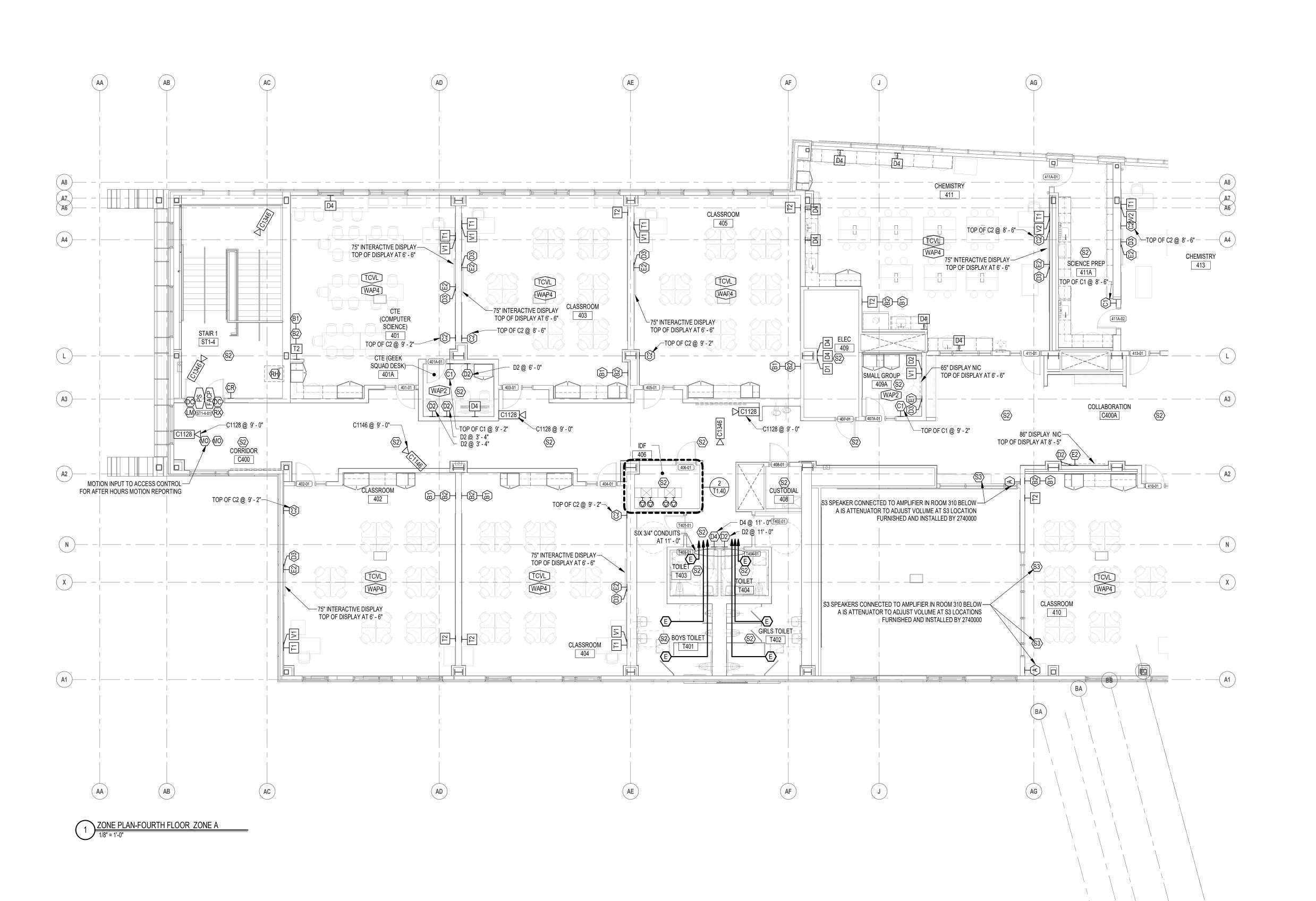
KEYPLAN




DRAWING NAME:

OVERALL FOURTH FLOOR PLAN

DRAWN B	/ :	MAN
REVIEWE) BY:	JC
SCALE:	AS INDICATED	DRAWING NUMBER:
JOB NO.:	2202.02	T1 40
DATE:	October 13, 2023	11.70





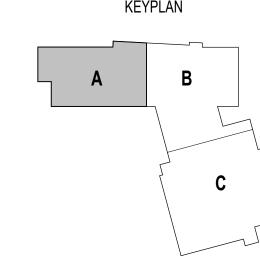




100% CONSTRUCTION DOCUMENTS

KEY PLAN NORTH ARROW

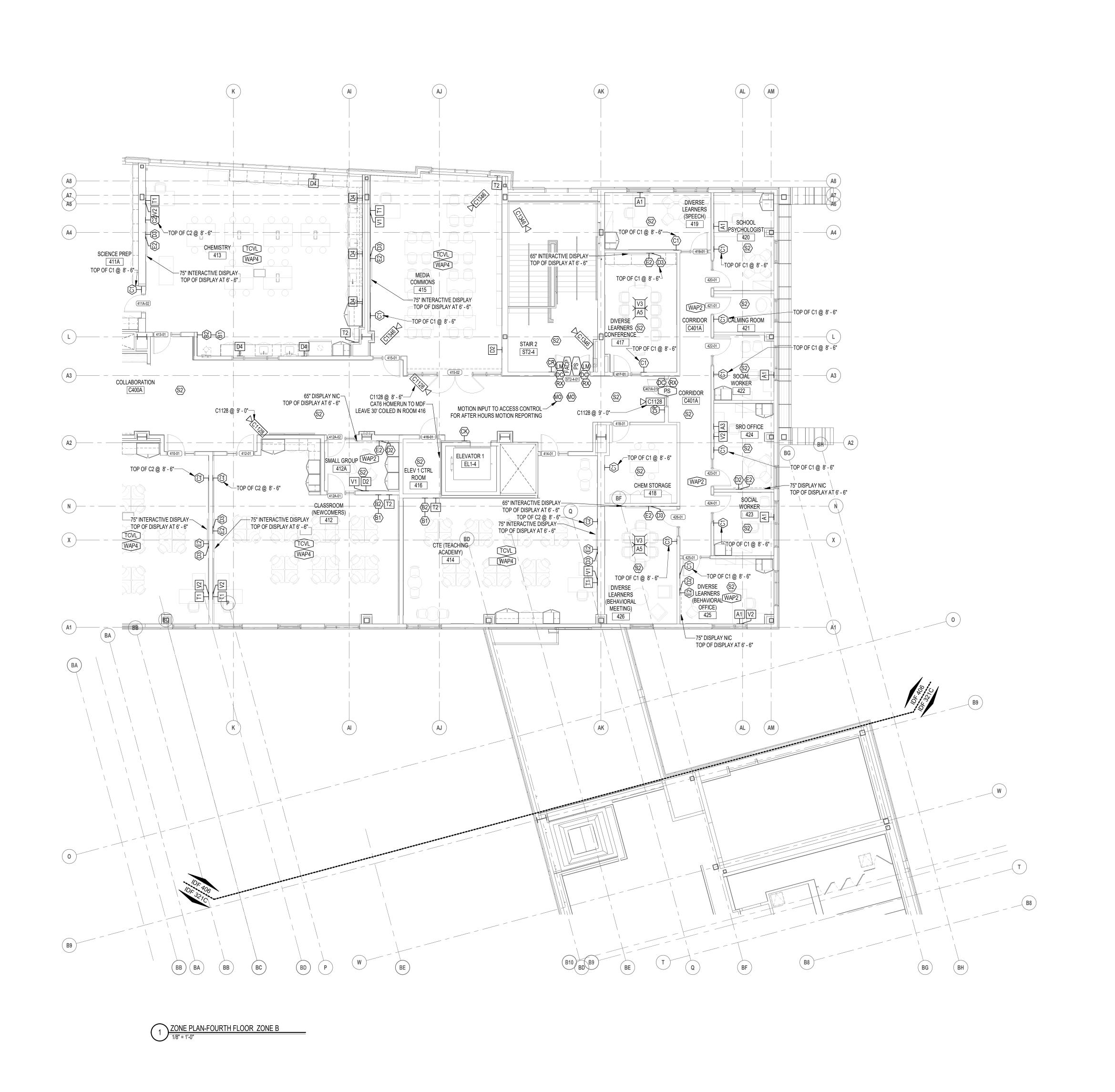
KEYPLAN

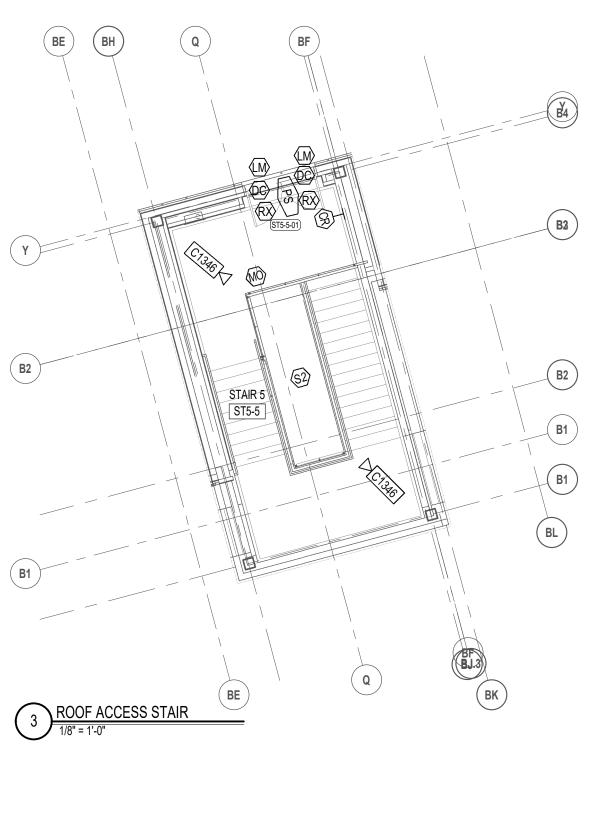


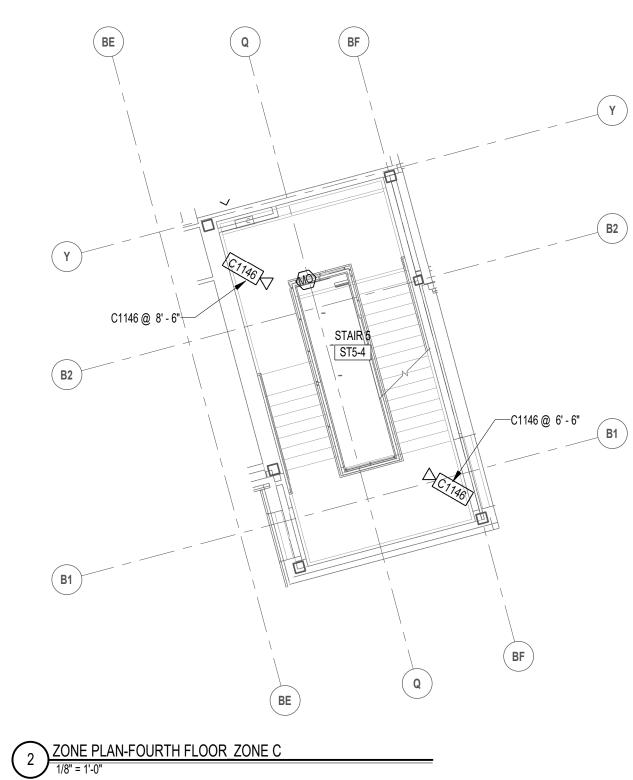
DRAWING NAME:

FOURTH FLOOR PLAN ZONE A

	DRAWN B	/ :	MAM
REVIEWED BY:) BY:	JCJ
	SCALE:	AS INDICATED	DRAWING NUMBER:
	JOB NO.:	2202.02	T1 41
	DATE:	October 13, 2023	11.71









111 Speen Street, Suite 300 Framingham, MA
508.358.0790 www.ai3architects.com

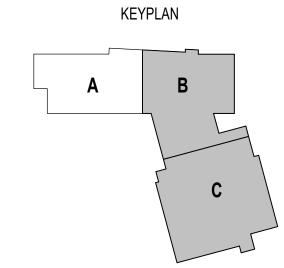


KEYNOTE LEGEND:

100% CONSTRUCTION DOCUMENTS


KEY PLAN NORTH ARROW

KEVDI AN



FOURTH FLOOR
PLAN ZONE B &
ROOFTOP ACCESS
STAIR

DRAWN B	Y :	MAM	
REVIEWED BY:		JCJ	
SCALE:	AS INDICATED	DRAWING NUMBER:	
JOB NO.: DATE:	2202.02 October 13, 2023	T1.42	

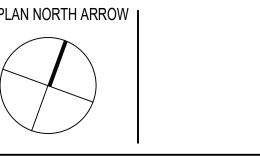


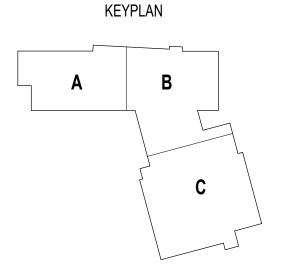
111 Speen Street, Suite 300 Framingham, MA 508.358.0790 www.ai3architects.com



KEYNOTE LEGEND:

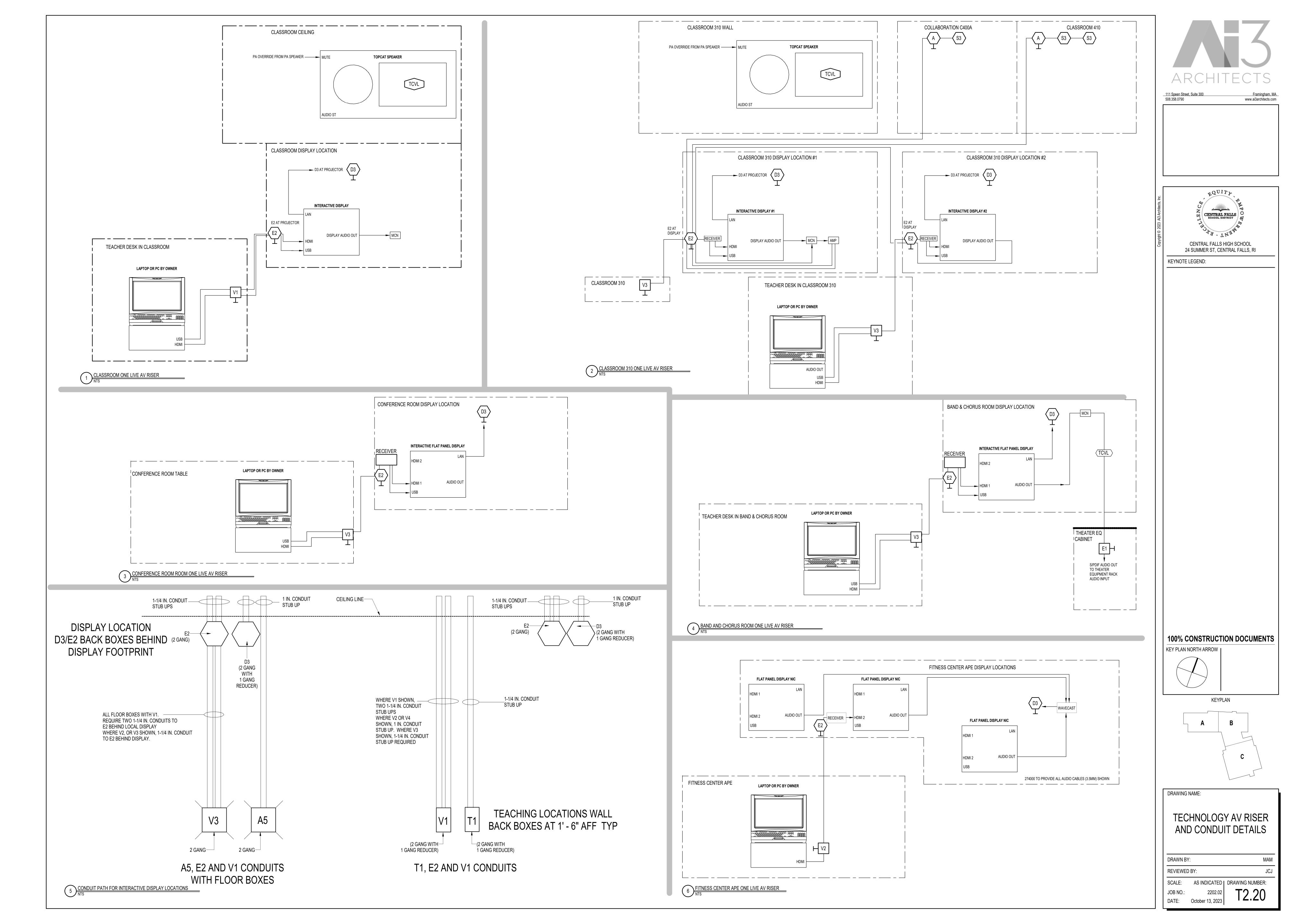
100% CONSTRUCTION DOCUMENTS KEY PLAN NORTH ARROW

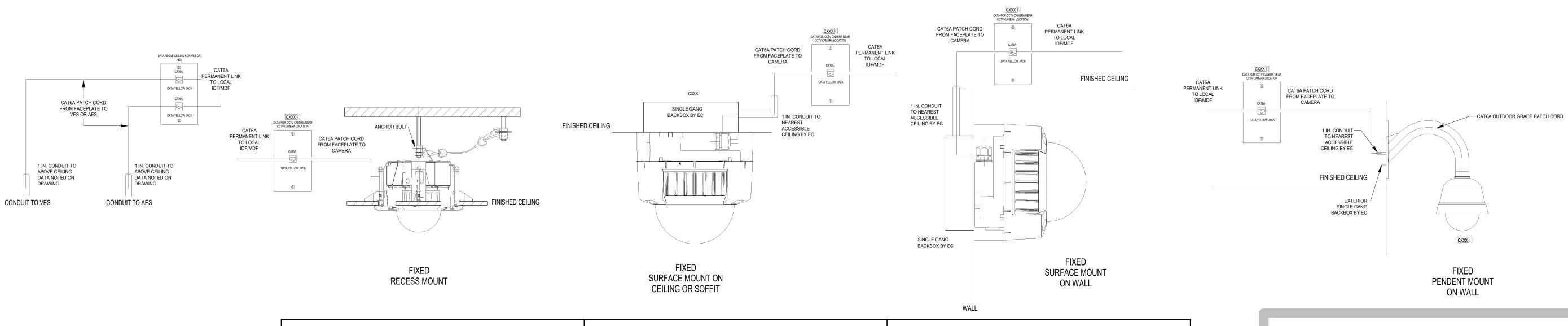




DRAWING NAME: TECHNOLOGY LEGEND, NOTES AND FACEPLATE

			DIAGR	AMS
		DRAWN B	/ :	MAM
		REVIEWED) BY:	JCJ
		SCALE:	AS INDICATED	DRAWING NUMBER:
		JOB NO.:	2202.02	T2 10
		DATE:	October 13, 2023	12.10



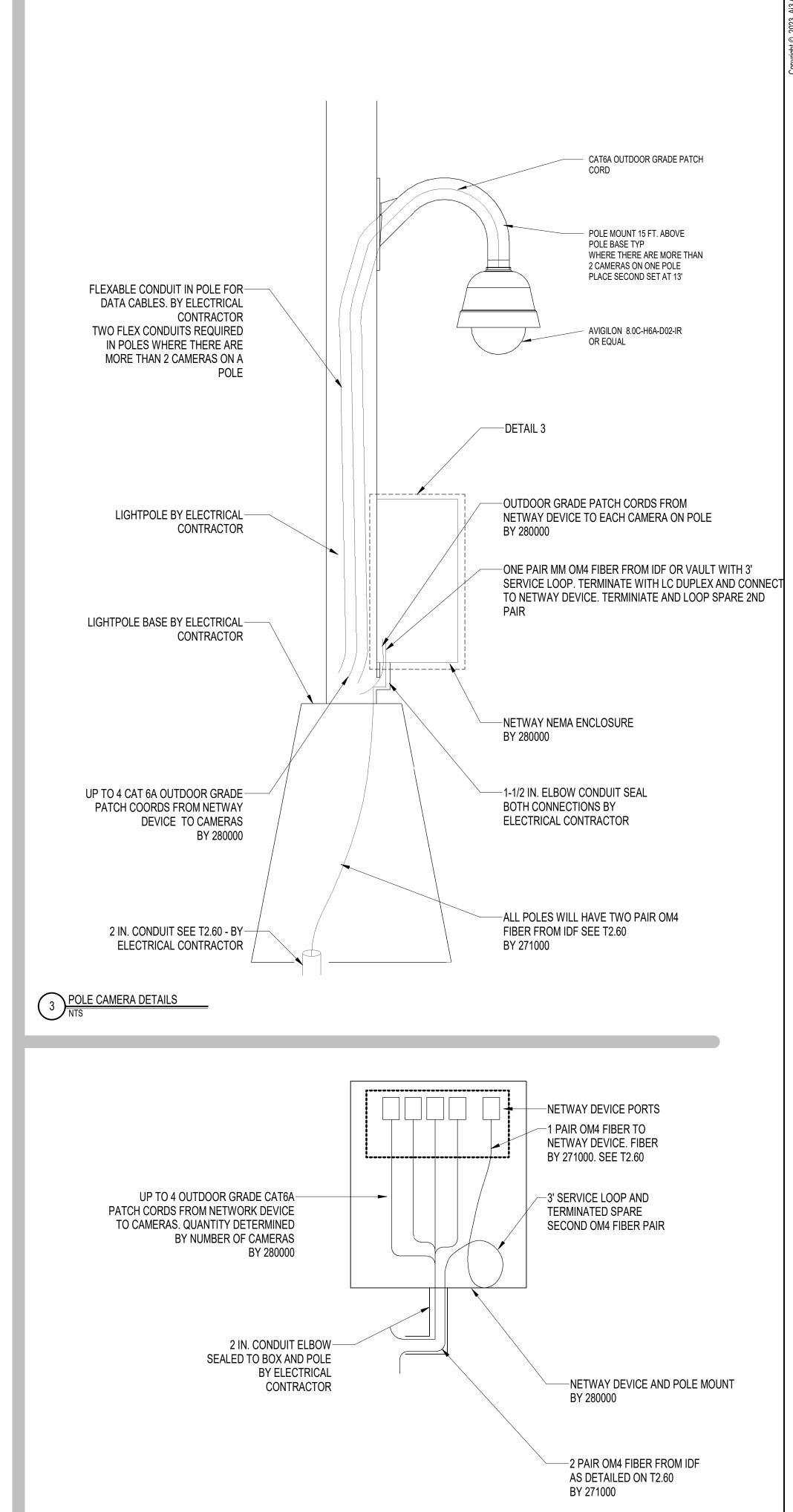


CAMERA SYMBOL LEGEND.	INTERIOR CAI	MFRAS		EXTERIOR CAME	RAS	
ONIVILIVA O LIVIDOL LLULIVO.	INTERIOR CAL	vi∟i V∩U		LATERIOR GAINE	.ı v 10	
	C1146 (FIXED) AVIGILON 6.0C-H6A-D01-IR IN	TERIOR SURFACE MOUN	ON WALL	C0448 (FIXED) AVIGILON 6.0C-H6A-D01-IR EXTER	RIOR PENDANT MOUN	T ON WALL
	ROOM NAME	ROOM #	QTY.	ROOM NAME	ROOM#	QTY.
	KITCHEN GYMNASIUM	124 126	1 1	EXTERIOR DIVERSE LEARNERS (SID) EXTERIOR CLASSROOM 104	EXT-103 EXT-104	1
	VESTIBULE	C100A	2	EXTERIOR CTE (BIOMEDICAL/SCIENCE	EXT-109	2
	CORRIDOR STAIR 1	C101 ST1-1	1 2	CLASSROOM) EXTERIOR CTE (ENGINEERING/ROBOTICS	EXT-110	1
	STAIR 2	ST2-1	2	EXTERIOR ASSISTANT PRINCIPAL	EXT-117	1
c x x x x	STAIR 3	ST3-1	2	EXTERIOR GYMNASIUM 126 EXTERIOR GIRLS TOILET 129A	EXT-126 EXT-129A	1
	STAIR 4 STAIR 5	ST4-1 ST5-1	3 3	EXTERIOR STAIR 4 ST4-1	EXT-ST4-1	1
BLANK = 2 MP 3 = 3 MP	MEDIA COMMONS	213	1	EXTERIOR GIRLS TOILET T106	EXT-T106	1
4 = 4 MP	NETWORK / TELECOM CORRIDOR	232A C200	2	ROOF TERRACE ROOF TERRACE	319 319	1
5 = 5 MP	COLLABORATION	C200A	1	GRAND TOTAL		14
6 = 6 MP	STAIR 1 STAIR 2	ST1-2 ST2-2	2 2	C0629 (FIXED) AVIGILON 15C-H5A-3MH EXTER	IOR PENDANT CORNE	R MOUNT
8 = 4K	STAIR 3	ST3-2	2	ON WALL ROOM NAME	ROOM #	QTY.
9 = 15 MP (MULTI 3X5)	STAIR 4 STAIR 5	ST4-2 ST5-2	2	EXTERIOR CLASSROOM 102	EXT-102	1
1 = 2.3 MM	CORRIDOR	C300	2 2	EXTERIOR PRINCIPALS OFFICE	EXT-115	1
2 = 3.3 MM - 5.7 MM	COLLABORATION	C300A	1	EXTERIOR GYMNASIUM 126 EXTERIOR FIRE PUMP 132	EXT-126 EXT-132	1
3 = 3.6 MM - 9.4 MM	STAIR 1 STAIR 2	ST1-3 ST2-3	2 2	VESTIBULE	EXT-C100A	1
4 = 4.4 MM - 9.3 MM	AUDITORIUM	321	2	EXTERIOR STAIR 1 ST1-1 GRAND TOTAL	EXT-ST1-1	1 7
5 = 12 MM - 48 MM	STAIR 5 CORRIDOR	ST5-4 C400	3	C0458 (FIXED) AVIGILON 8.0C-H6A-D02-IR WIT	L 12MM 40MM I FNO F	YTEDIOD
Z = PAN/TILT/ZOOM CAMERA	STAIR 5	ST5-4	2	PENDANT MOUNT ON		ATERIUK
	GRAND TOTAL		47	ROOM NAME	ROOM#	QTY.
1 = SURFACE MOUNT ON WALL.	OJAJA (FINER) AMBU ON S O USA OROJE	00 INTERIOR CORNER OF	IDEAOS	EXTERIOR DIVERSE LEARNERS (SID) EXTERIOR BIOLOGY 111	EXT-105 EXT-111	1
2 = SURFACE MOUNT ON CEILING	C1213 (FIXED) AVIGILON 3.C-H5A-CR2-IR- MOUNT	SS INTERIOR CORNER SI	JRFACE	EXTERIOR GYMNASIUM 126	EXT-126	2
3 = RECESS MOUNT	ROOM NAME	ROOM #	QTY.	GRAND TOTAL		4
4 = PENDANT MOUNT ON WALL	ELEVATOR 1 ELEVATOR 2	EL1-1 EL2-1	1	C04Z (FIXED) I-PRO WV-X6533LN EXTERIOR	PENDANT MOUNT ON	WALL
5 = PENDANT MOUNT ON POLE. 6 = CORNER MOUNT WITH PENDANT	GRAND TOTAL	ELZ-1	2			
				ROOM NAME EXTERIOR GYMNASIUM 126	ROOM # EXT-126	QTY.
7 = BULLET CAMERA POLE MOUNT	C1346 (FIXED) AVIGILON 6.0H6A-D01-IR INT	ERIOR RECESS MOUNT I	I CEILING	GRAND TOTAL	27(1120	1
0 = OUTSIDE CAMERA. INCLUDE HEATER.	ROOM NAME	ROOM #	QTY.	C0558 (FIXED) AVIGILON 8.0C-H6A-D02-IR WIT	H 12MM-48MM I FNS F	XTERIOR
1 = INSIDE MOUNTED CAMERA	ADMIN WAITING	120	1	PENDANT POLE MOU		ATEMOR
CAMERA	VESTIBULE	122A	2	ROOM NAME	ROOM #	QTY.
	FITNESS CENTER APE	228	3	POLE 1 POLE 2	228D 228E	3
	OT/PT CORRIDOR	228B 321C	2 2	POLE 3	228F	2
	MEDIA COMMONS	415	2	POLE 4	228G	1
	CORRIDOR	C103	2	POLE 5 POLE 6	228H 228I	1
	CORRIDOR CORRIDOR	C103A C202	3	POLE 7	228J	2
	CORRIDOR	C203	6	POLE 8 GRAND TOTAL	228K	13
	CORRIDOR STAIR 1	C302 ST1-4	2	OT TO THE		10
	STAIR 2	ST2-4	1	C0248 (FIXED) AVIGILON 8.0C-H68-D01-IR EX CEILING	TERIOR SURFACE MO	UNT ON
	STAIR 3 STAIR 4	ST3-3 ST4-3	2	ROOM NAME	ROOM#	QTY.
	STAIR 3	ST3-3	1	EXTERIOR EXAM ROOM 112H	EXT-112H	1
	STAIR 5	ST5-5	2	GRAND TOTAL		1
	VESTIBULE VESTIBULE	323A C102A	2	C0744 (FIXED) AVIGILON 4.0C-H6A-B01-IR POL	E MOUNTED BUILLET	CAMEDA
DTE:	CORRIDOR	C400	1			
	STAIR 1 STAIR 2	ST1-4 ST2-4	1 1	POLE 5	ROOM # 228H	QTY.
L CAMERAS ARE FIXED UNLESS LAST DIGIT IS A Z.	GRAND TOTAL	0121	41	GRAND TOTAL	22011	1
00 00 SUBCONTRACTOR RESPONSIBLE FOR ALL CAMERAS ON THE	C1448 (FIXED) AVIGILON 8.0C-H6A-D01-IR IN	TERIOR SURFACE MOUN	ON WALL	ALTERNATE & CAA	4EDAC	
RAWINGS.	ROOM NAME	ROOM #	QTY.	ALTERNATE 6 CAN	/IERAS	
L INTERIOR AND EXTERIOR HARD CEILING MOUNTED CAMERAS REQ 1 IN.	STUDENT COMMONS	122	7			
ONDUIT TO NEAREST ACCESSIBLE CEILING SPACE.	GYMNASIUM VESTIBULE	126 C100A	9	C0346 (FIXED) AVIGILON 6.0C-H6A-D01-IR EX	XTERIOR MOUNT ON C	EILING
OR EQUAL	COLLABORATION	C100A	1	ROOM NAME	ROOM#	QTY.
- OIL EQUILE	CORRIDOR	C101	1	EXTERIOR CONCESSIONS CS100	EXT-CS100	3
CHECK ARCHITECTURAL ELEVATIONS FOR MOUNTING POSITIONS	CORRIDOR COLLABORATION	C200 C200A	1	EXTERIOR TOILET ET102 EXTERIOR CONCESSIONS CS100	EXT-ET102 EXT-CS100	4
: UNO (UNLESS NOTED OTHERWISE)	CORRIDOR	C300	3	GRAND TOTAL	EVI-09100	8
(ONLEGO NOTED OTTIENWIGE)	COLLABORATION CORRIDOR	C300A C301	2			
MERA MUST FUNCTION TO -22 DEGREES F OR POE HEATER REQUIRED FOR	AUDITORIUM	321	4			
L EXTERNAL CAMERAS.	CORRIDOR	C400	3			
ECTRICAL SUBCONTRACTOR RESPONSIBLE FOR ALL CONDUITS REQUIRED.	COLLABORATON C400A CORRIDOR	C400A C401	2 2			
DORDINATE WITH ELECTRICAL SUBCONTRACTOR.	GRAND TOTAL		42			
I DUOTOVOLTALO CANODY CAMEDAG ADE TO DE LUMA EDGLICATES MATERIA	C1348 (FIXED) AVIGILON 8.0C-H6A-D01-II		INT ON			
L PHOTOVOLTAIC CANOPY CAMERAS ARE TO BE HUNG FROM STEEL WITH A DLE. POSITION CAMERA ON STEEL NEAR CORNER OF CANOPY, FOR A FULL	CEILING ROOM NAME	ROOM#	QTY.			
EW OF ALL PARKING SPACES ON THE SIDE OF THE CANOPY OPPOSITE THE	MEDIA COMMONS	213	2			
AMERA LOCATION (CRISS-CROSS CAMERA VIEWS). INCLUDE LANE OF TRAVEL	MEDIA COMMONS	313	2			
JTSIDE THE CANOPY IN THE CAMERA VIEWS. ALL CAMERAS SHALL BE SET TO	CORRIDOR CORRIDOR	C202 C302	5			
D LOWER THAN 40 PPF AT THE FAR PARKING SPACE. NO CANOPY CAMERA HALL BE MOUNTED WITH THE HOUSING LOWER THAN 13 FT 6 IN. AFG AT	CORRIDOR	C103	1			
	CORRIDOR	C103A	1			
IE EDGE OF THE CANOPT. CAMERAS MAY BE MOUNTED LOWER IF THE BEST I	0000000		. 0 1	T.		
HE EDGE OF THE CANOPY. CAMERAS MAY BE MOUNTED LOWER IF THE BEST EW IS 3 FT. OR MORE FROM THE EDGE OF THE CANOPY. COORDINATE IN ELD WITH ARCHITECT.	CORRIDOR CORRIDOR	C203 C302	2 2			

GRAND TOTAL

CAMERA DETAILS AND SCHEDULES

NTS



NEMA ENCLOSURE
NTS

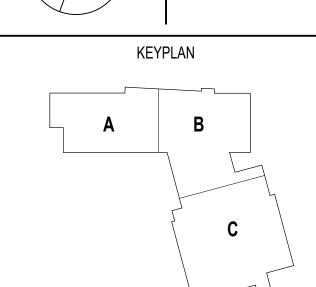


111 Speen Street, Suite 300 Framingham, MA 508.358.0790 www.ai3architects.com



KEYNOTE LEGEND:

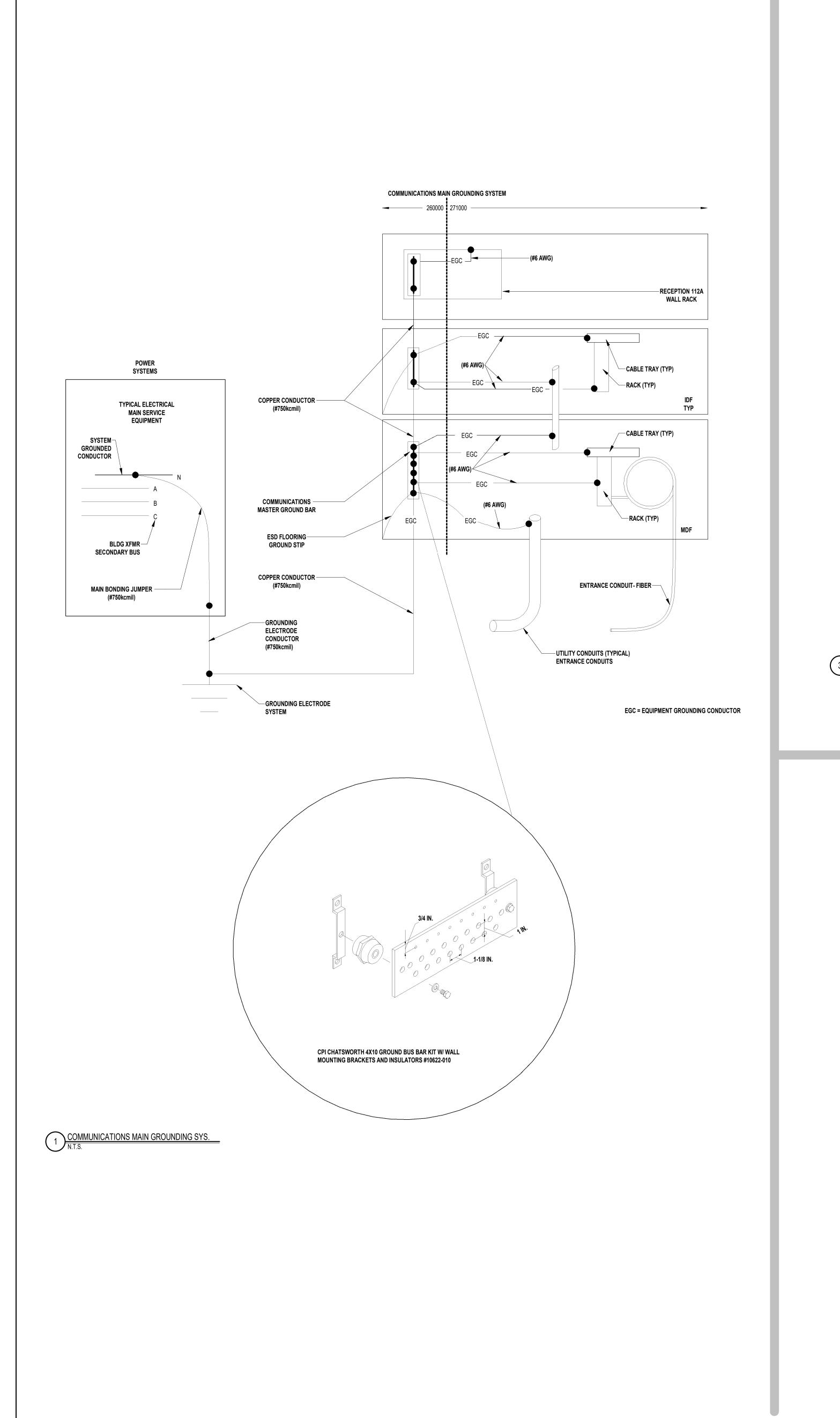
100% CONSTRUCTION DOCUMENTS
KEY PLAN NORTH ARROW

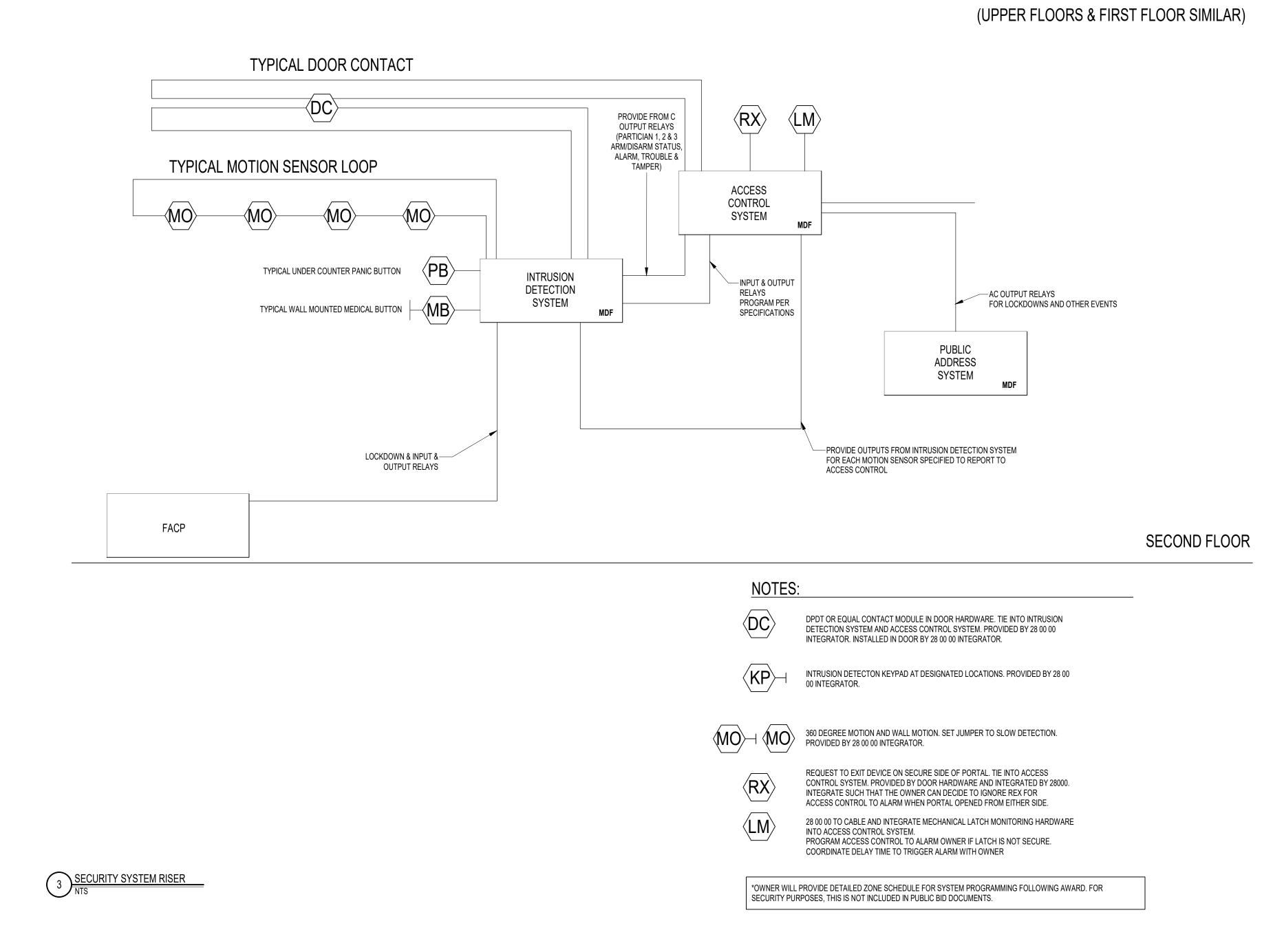


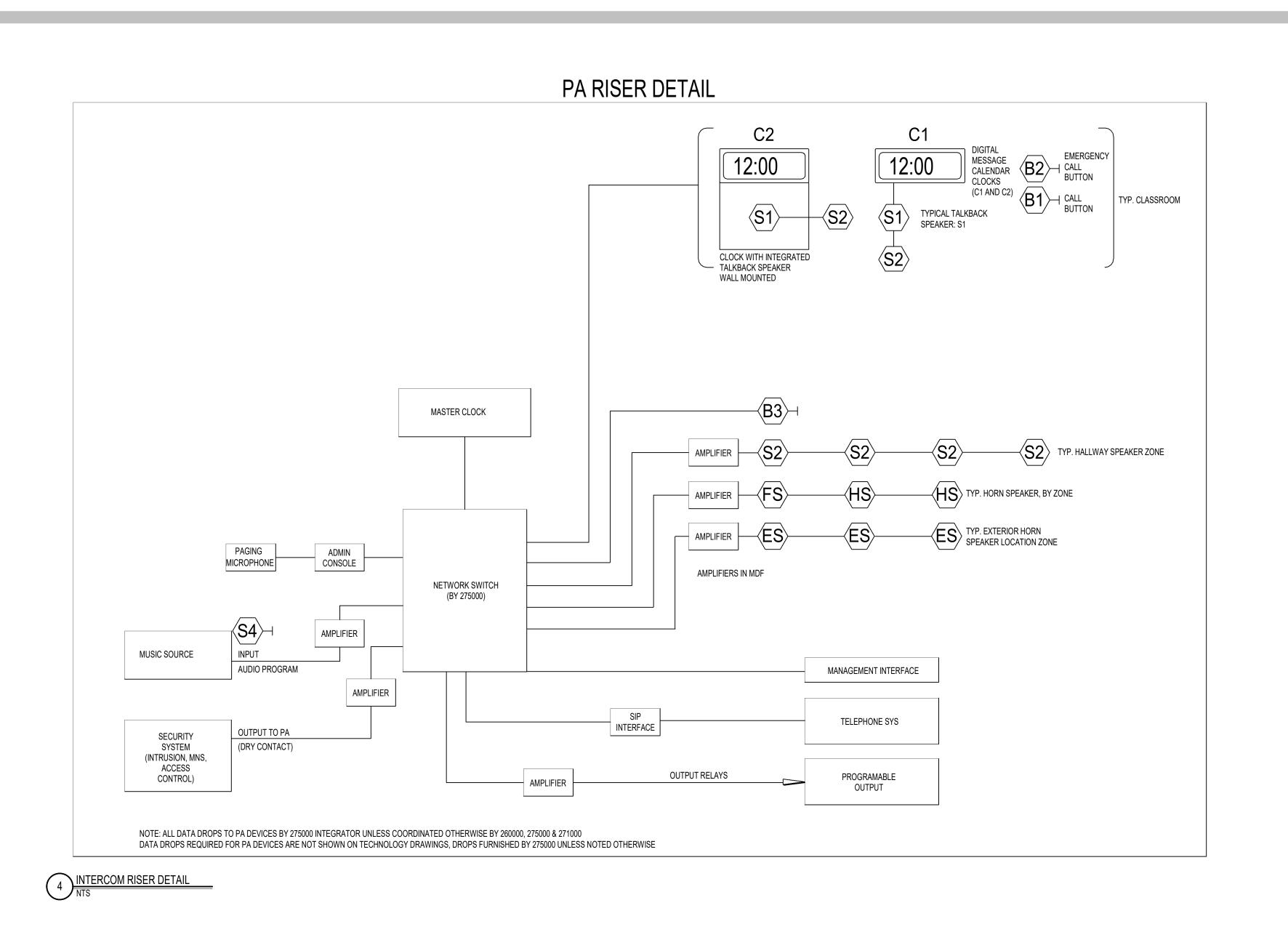
DRAWING NAME:

TECHNOLOGY SECURITY
CAMERA & MOUNTING
DETAILS

DRAWN B	Y:	MAM
REVIEWE	D BY:	JCJ
SCALE:	AS INDICATED	DRAWING NUMBER:
JOB NO.:	2202.02	T2 30
DATE:	October 13, 2023	12.00









CENTRAL FALLS SCHOOL DISTRICT

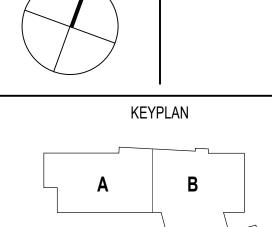
CENTRAL FALLS HIGH SCHOOL

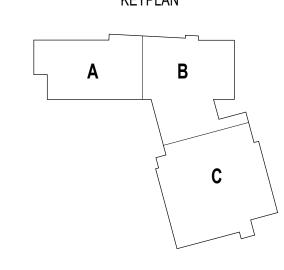
24 SUMMER ST, CENTRAL FALLS, RI

KEYNOTE LEGEND:

100% CONSTRUCTION DOCUMENTS

KEY PLAN NORTH ARROW





TECHNOLOGY
GROUNDING, PA &
SECURITY SYSTEMS
RISER

DRAWN BY:

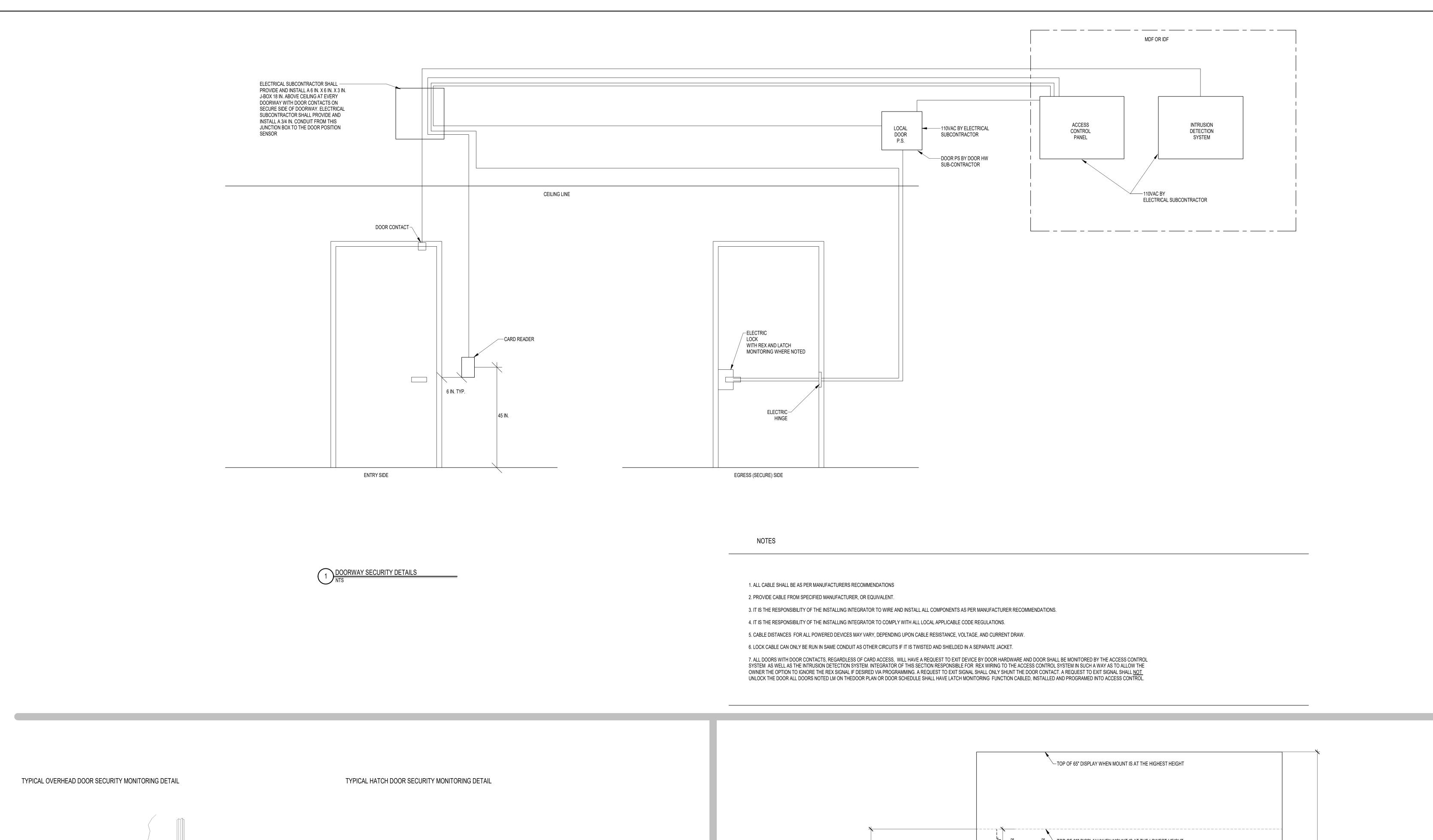
REVIEWED BY:

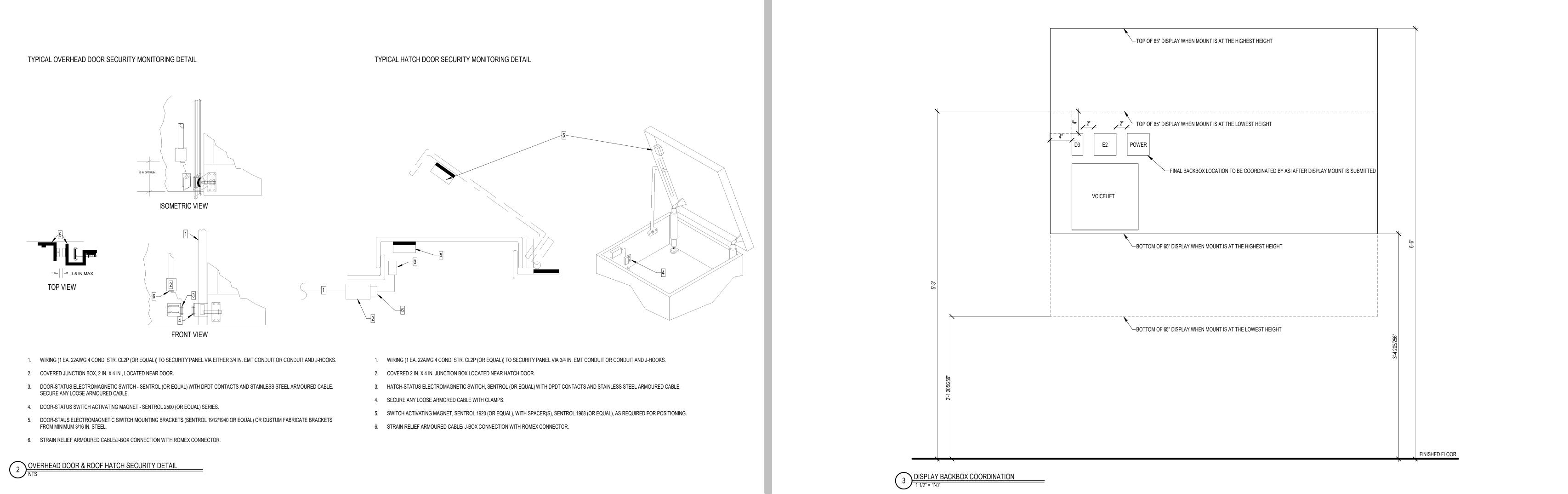
SCALE: AS INDICATED DRAWING NUMBER:

JOB NO.: 2202.02
DATE: October 13, 2023

DRAWING NUMBER:

T2.40





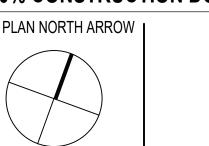


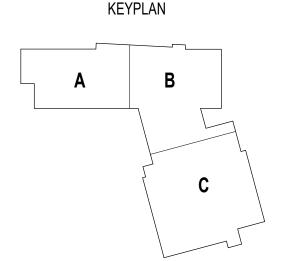
111 Speen Street, Suite 300 Framingham, MA 508.358.0790 www.ai3architects.com



KEYNOTE LEGEND:

100% CONSTRUCTION DOCUMENTS
KEY PLAN NORTH ARROW I





DRAWING NAME:

TECHNOLOGY SECURITY SYSTEMS & DISPLAY BACKBOX DETAILS

DRAWN BY:

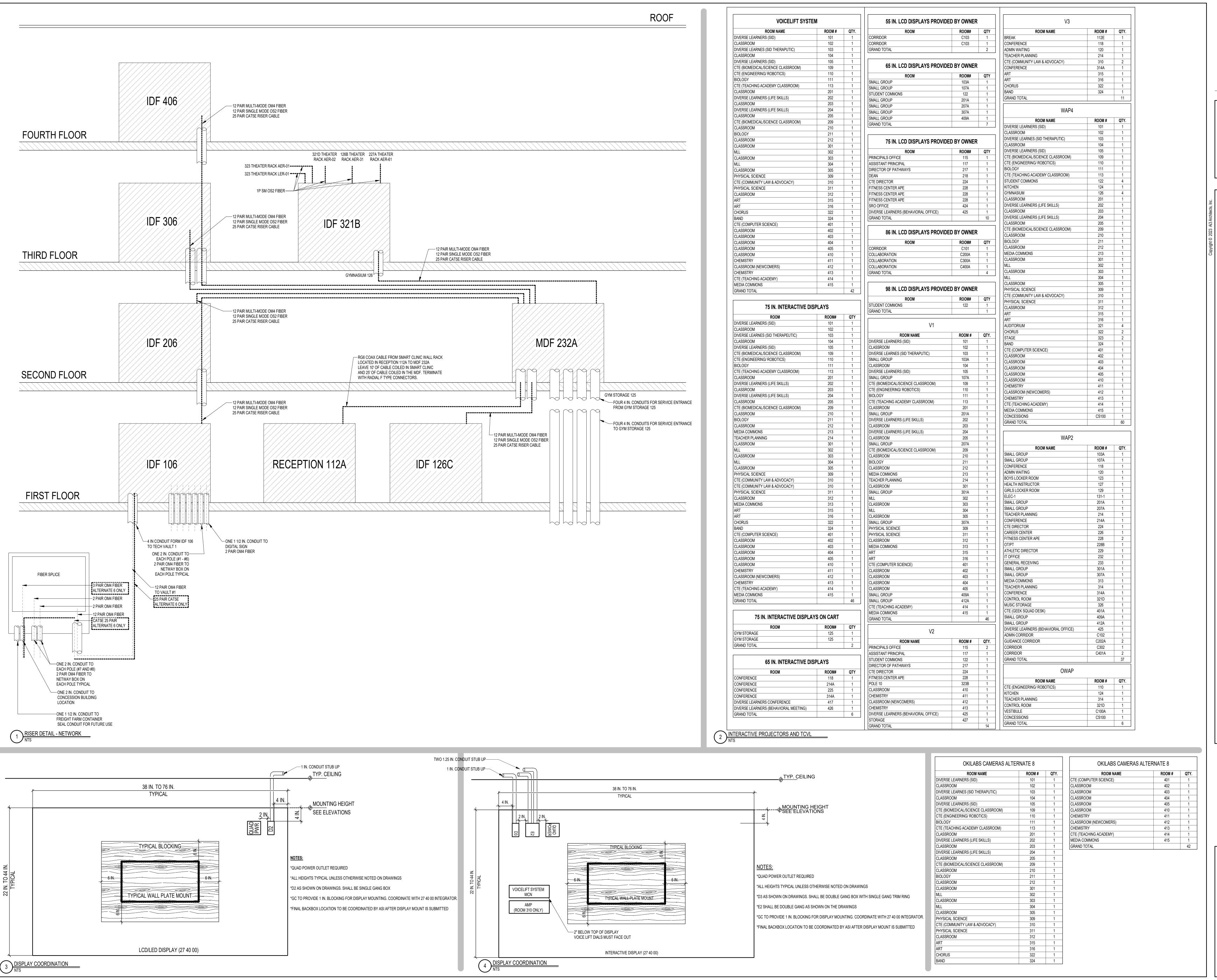
REVIEWED BY:

SCALE: AS INDICATED DRAWING NUMBER:

JOB NO.: 2202.02
DATE: October 13, 2023

DRAWING NUMBER:

T2.50





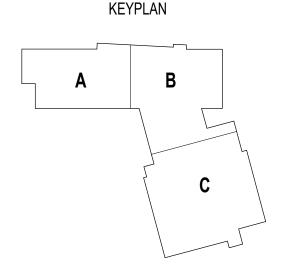
111 Speen Street, Suite 300 Framingham, MA 508.358.0790 www.ai3architects.com



KEYNOTE LEGEND:

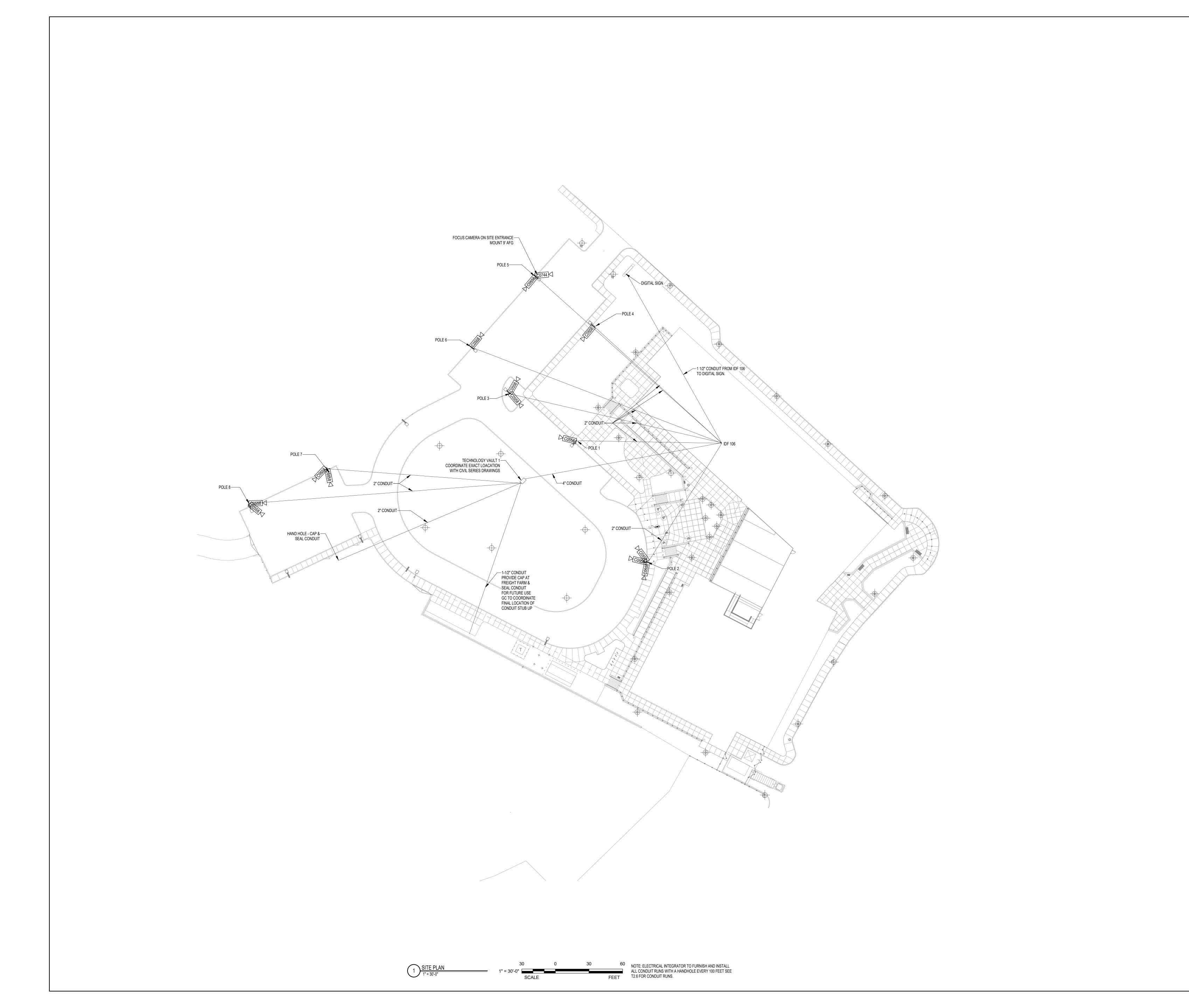
100% CONSTRUCTION DOCUMENTS

KEY PLAN NORTH ARROW

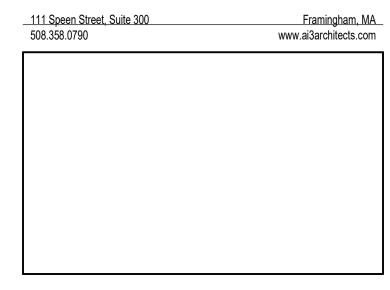


TECHNOLOGY NETWORK
RISER, AV MOUNTING
DETAILS & EQ.
SCHEDULES

DRAWN B	/ :	MAM
REVIEWED	BY:	JCJ
SCALE:	AS INDICATED	DRAWING NUMBER:
JOB NO.: DATE:	2202.02 October 13, 2023	T2.60

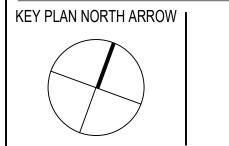




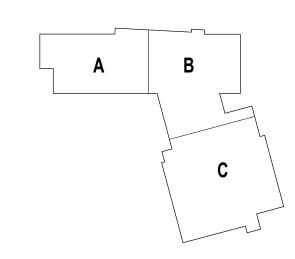




100% CONSTRUCTION DOCUMENTS



KEYPLAN



DRAWING NAME:

TECHNOLOGY SITE PLAN

	DRAWN BY		M
	REVIEWED	BY:	
	SCALE:	AS INDICATED	DRAWING NUMBER:
	IOB NO ·	2202.02	T0 70